

# **Status of Licensed Discharges**

June 2019

Contact: Brian Kavanah, Director, Bureau of Water Quality Phone: 287-7700



MAINE DEPARTMENT OF ENVIRONMENTAL PROTECTION 17 State House Station | Augusta, Maine 04330-0017 www.maine.gov/dep

#### Executive Summary

Discharges of pollutants to waters of the state are required to be licensed under state and federal law to ensure protection and improvement of water quality. Discharges may include sanitary and process wastewater from municipal, commercial, industrial and residential sources and stormwater from certain industrial and municipal sources.

This report contains the following summary information for licensed discharges:

- Type (number and types of discharges)
- Licensing (number of current and expired permits)
- Compliance (variety of compliance metrics)
- Enforcement (number and types of enforcement actions)
- Financial (funding needs of publicly owned treatment works (POTWs))

Licensed discharges include sources such as POTWs and commercial and industrial dischargers (Non-POTWs). POTWs are municipal or quasi-municipal wastewater treatment facilities that treat residential, commercial and industrial wastewater. Non-POTWs comprise a variety of municipal, commercial, or industrial dischargers. For the purposes of this report, licensed discharges from these sources are referred to as point source dischargers.

Licensed discharges also include sources such as small commercial and residential overboard discharges (OBDs). OBDs are treated discharges to surface waters of domestic pollutants that are not conveyed and treated in municipal or quasi-municipal treatment facilities. OBDs are summarized separately in this report at Section VI.

Licensed discharges also include certain types of point source stormwater discharges from municipal, governmental, industrial and commercial entities. Point source stormwater discharges are summarized separately in this report at Section VII.

There are 400-point source discharges in the state of Maine: 162 POTWs and 238 non-POTWs. Most discharges are to surface waters. However, 55 facilities discharge via spray irrigation onto dedicated land and 27 facilities discharge to subsurface systems. In addition, there are approximately 650 licensed point source stormwater discharges and 825 OBDs. The number of OBDs declined significantly with the removal of 21 OBDs in 2018.

All of these discharges are licensed by the Department to implement the requirements of federal and state law. These discharge licenses contain requirements for the types and amounts of pollutants that can be discharged and operating requirements to ensure that water quality standards will be met.

Compliance rates for point source discharges were 96% substantial compliance. Any incidences of noncompliance are reviewed by the Department and addressed with the most appropriate tool to address the issue and ensure a return to compliance. In 2018, the Department initiated 66 enforcement actions against licensed discharges using a range of enforcement tools in a system of progressive enforcement.

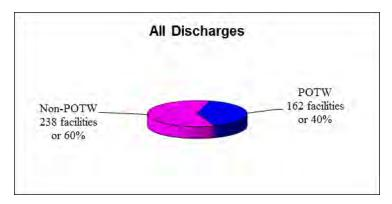
The ongoing funding needs of Maine POTWs are significant. Affordable financing is required to stop the continued deterioration of sewers, pump stations and treatment facilities to ensure water quality is maintained and improved. Total known needs are approximately \$1 billion. This includes approximately \$379 million for abatement of combined sewer overflows (CSO).

#### Table of Contents

<u>Page</u>	Title
1	I Summary of Point Source Discharges by Type
5	II Licensing Status of Point Source Discharges
7	III Compliance Status of Point Source Discharges
9	IV Enforcement Status of Point Source Discharges
10	V Construction and Funding Needs of POTWs
11	VI Status of Overboard Discharges
17	VII Point Source Stormwater Discharge Summary
A1	Appendix A – POTW Waste Discharge Licenses and Summary Data sorted by Location as of December 31, 2018
B1	Appendix B – Non-POTW Waste Discharge Licenses and Summary Data sorted by Location as of December 31, 2018
C1	Appendix C – Atlantic Salmon Aquaculture Facilities Licensed Under General Permit #MEG130000 Sorted by Location as of December 31, 2018
D1	Appendix D – Antifouling Paint Contaminated Vessel Wash Water Facilities Licensed Under General Permit #MEG170000 Sorted by Location as of December 31, 2018
E1	Appendix E – Aquatic Pesticide Discharges Licensed Under General Permit #MEG140000 Sorted by Location as of December 31, 2018
F1	Appendix F – Application of Piscicides for Control of Invasive Fishes Licensed Under General Permit #MEG180000 Sorted by Location as of December 31, 2018
G1	Appendix G – Aquatic Herbicide Discharges Licensed Under General Permit #MEG150000 Sorted by Location as of December 31, 2018
H1	Appendix H – Discharges of Pesticides to Surface Waters Approved Under General Permit #MEG230000 Sorted by Location as of December 31, 2018
I1	Appendix I – Discharges of Waste Snow to Ground Waters Approved Under General Permit #MEG220000 Sorted by Location as of December 31, 2018
J1	Appendix J – Discharges of Waste Snow to Surface Waters Approved Under General Permit #MEG210000 Sorted by Location as of December 31, 2018
K1	Appendix K – Non-Compliance Summaries for Point Source Discharges on Exceptions List
L1	Appendix L – Non-Compliance Summaries for Point Source Discharges on Significant Non-Compliance List
M1	Appendix M – Projects funded by CWSRF in CY18
N1	Appendix N – Wastewater Facilities Projected Upgrade Needs
O1	Appendix O – DEP Certificates of Achievement
P1	Appendix P – Acronyms Used in This Report

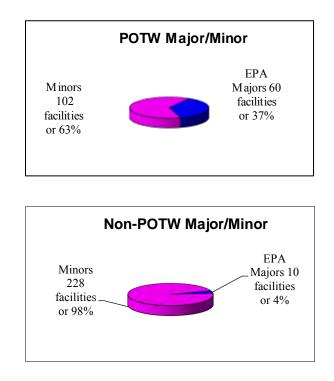
# I. Summary of Point Source Discharges by Type

As of December 31, 2018, there were 400 licensed point source discharges in the state of Maine. The following charts provide information on a variety of aspects for these discharges. In addition, Appendices A through O list all the discharges by category and location and provide other select information about the discharges.

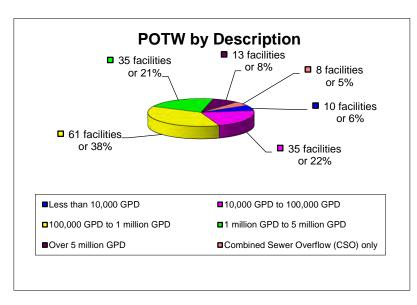


Discharges are categorized as Publicly Owned Treatment Works (POTWs) or Non-POTWs. POTWs are municipal or quasi-municipal wastewater treatment facilities that treat residential, commercial and industrial wastewater. Non-POTWs comprise a variety of municipal, commercial, or industrial dischargers as indicated on page 2.

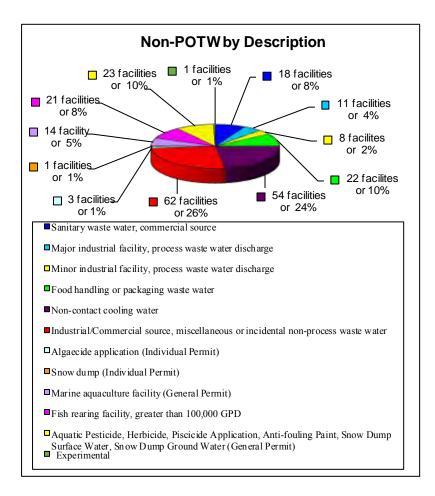
Discharges are further categorized as Major or Minor. Major POTW dischargers are those facilities with design flows greater than one million gallons per day and facilities with approved industrial pretreatment programs. Major Non-POTW dischargers are determined by rating criteria developed by the Environmental Protection Agency. Minor dischargers are those not classified as Major.



Summary of Point Source Discharges by Type

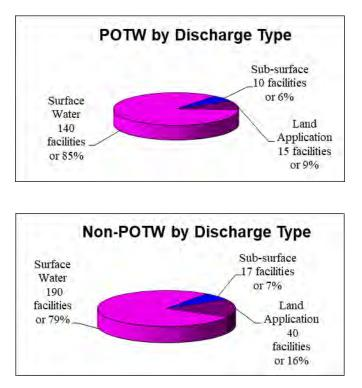


The size of POTWs varies greatly. The smallest POTW has a licensed flow of 2,000 gallons per day. The largest POTW has a licensed flow of 19.8 million gallons per day.



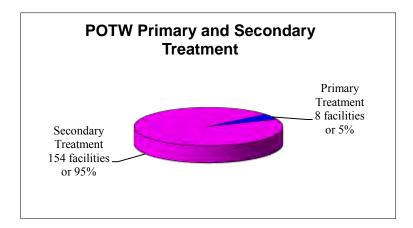
The type of Non-POTW discharges varies greatly, from the largest paper mill that has a licensed flow of 51 million gallons per day to small snow dumps.

Summary of Point Source Discharges by Type




The majority of discharges are to surface waters. However, some facilities discharge via spray irrigation to land, or to subsurface systems. Nine facilities discharge in more than one way.

The majority of POTWs provide secondary treatment of wastewater. Secondary treatment is a combination of physical and biological treatment that, among other criteria, provides a minimum of 85% removal of biochemical oxygen demand (BOD) and total suspended solids (TSS). 8 POTWs that discharge to marine waters were granted a waiver by EPA, as allowed under the Clean Water Act, to provide a reduced level of treatment known as Primary Treatment. Primary treatment is a physical treatment process that provides, among other criteria, a minimum of 30% removal of BOD and TSS.



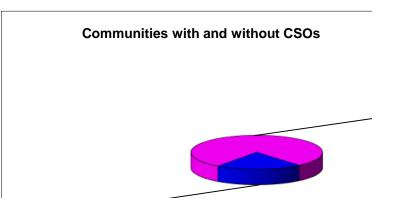
# Summary of Point Source Discharges by Type



Federal and state law prohibits the discharge of toxic substances in toxic amounts. Department Regulations Chapters 530 and 584 specify water quality criteria for toxic substances and the requirements to control the level of toxic substances in surface waters.

Some communities have Combined Sewer Overflows (CSOs). CSOs occur during storm events when a mixture of wastewater and stormwater runoff overflows a combined sewer collection system (a system that collects sanitary wastewater and stormwater in a single pipe) before receiving treatment at a POTW. Communities that have CSOs are required to license them with the DEP, evaluate their CSO problems, and determine cost effective solutions to abate them.

Additional CSO data can be found in the Department's *Combined Sever Overflow Status* Report at: <u>http://www.maine.gov/dep/water/cso/index.html</u>



# II. Licensing Status of Point Source Discharges

38 M.R.S. § 413(1) states, "No person may directly or indirectly discharge or cause to be discharged any pollutant without first obtaining a license therefor from the department." The discharge license establishes limits for the type and amount of pollutants that can be discharged and monitoring and reporting requirements. The DEP cannot issue a discharge license unless it finds that water quality will be protected.

On January 12, 2001 and October 31, 2003, Maine received authorization from the EPA to implement the National Pollutant Discharge Elimination System (NPDES) Program. With these decisions, the DEP is now the primary authority for administering the Clean Water Act NPDES program in Maine. In Maine, this program is referred to as the Maine Pollutant Discharge Elimination System (MEPDES) Program. Maine has the lowest expired license level in New England.

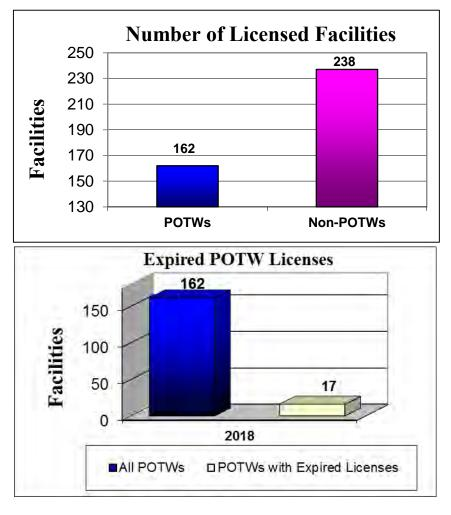
Licenses are issued for a term of 5 years and may be renewed. If a timely renewal application has been submitted, the permit remains in effect after the expiration date until the Department acts on the renewal application.

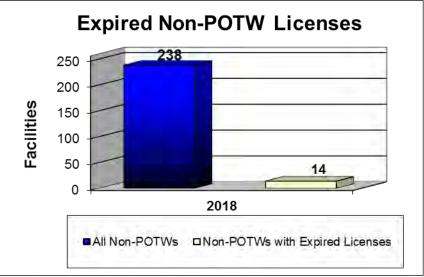
Appendices A through J indicate the license status of all discharges by category and location.

The charts on the following pages provide additional information on the licensing status of discharges.

# Licensing Status of Point Source Discharges

The following charts indicate the number of licensed POTWs and Non-POTWs and their licensing status in 2018.





# III. Compliance Status of Point Source Discharges

The DEP tracks compliance with license requirements through facility inspections and review of facility monitoring data. Facilities are required to report the results of the monitoring required by the discharge license to the DEP monthly in discharge monitoring reports (DMRs).

The DEP utilizes a variety of tools to ensure compliance at licensed facilities including voluntary compliance, education and outreach, technical assistance, licensing, facility inspections, and enforcement actions.

For the purposes of this report all licensed point source wastewater discharges have been designated with a compliance status of either *Substantial Compliance; Significant Non-Compliance (SNC);* or *Exceptions List (EL)* for the calendar year 2018. They are defined as follows:

**Substantial Compliance:** A facility in substantial compliance will have had no violations of its wastewater license, or violations that did not exceed SNC or EL criteria.

**Significant Non-Compliance (SNC):** A facility in SNC will have had two large violations, or four of any size violations, for a given parameter in a six-month period. A large violation is a *conventional pollutant* violation that exceeds its permit limit by 40% or more, or a *toxic pollutant* violation that exceeds its permit limit by 20% or more. Conventional pollutants are pollutants typical of municipal sewage, and for which secondary treatment plants are designed to treat. They are biochemical oxygen demand (BOD), total suspended solids (TSS), fecal coliform bacteria, oil and grease, and pH. Toxic pollutants are pollutants that may cause death, disease, behavioral abnormalities, cancer, genetic mutations, physiological malfunctions, or physical deformations. Toxic pollutants include certain metals and organic chemicals.

**Exceptions List (EL):** A facility is placed on the EL if a facility already in SNC qualifies for SNC again in the next quarter.


SNC and EL are compliance status criteria developed by the EPA and utilized by the DEP to track compliance. For the purposes of this report and routine compliance assessments, the DEP has chosen to include all permit limits as potential SNC and EL criteria. EPA uses a more abbreviated list.

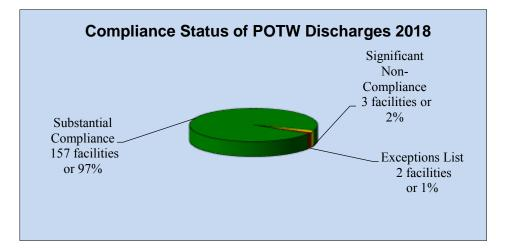
Appendices A and B indicate the compliance status of all point source discharges by category and location.

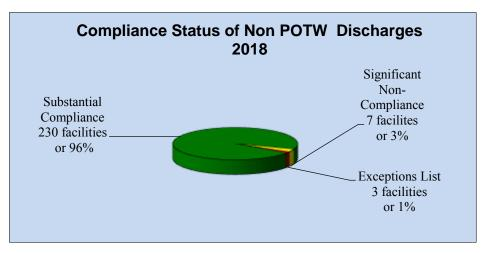
Appendices K and L provide non-compliance summaries for point source discharges in EL or SNC.

# Compliance Status of Point Source Discharges

The following three charts summarize the compliance status of licensed discharges for calendar year 2018, based on SNC and EL criteria.







# IV. Enforcement Status of Point Source Discharges

Enforcement of license requirements is a key element in protecting water quality. While a variety of tools exist for preventing and resolving compliance problems, the DEP may pursue formal, written, and legally binding resolutions to license violations where corrective action and/or penalties are appropriate. The DEP's preference in resolving civil enforcement actions is to as quickly as possible reach agreements that remediate environmental damage, restore natural resources to appropriate conditions, impose penalties that capture any economic benefit gained by the violator, and deter similar action in the future. The DEP uses the following enforcement tools: letter of warning; notice of violation; Administrative Consent Agreement; 80K Actions (civil prosecution in court by certified DEP staff); case referral to the Office of the Attorney General; and enforcement by federal, other state, and local entities. (*The following information is for licensed discharges only. Additional enforcement actions were also taken against a variety of unlicensed entities for violations of water quality laws.*)

ENFORCEMENT TOOLS UTILIZED IN 2018 TO RESPOND TO VIOLATIONS											
ACTIONS	NUMBER										
LETTER OF WARNING	30										
NOTICE OF VIOLATION	33										
ADMINISTRATIVE CONSENT AGREEMENT*	0										
DISTRICT COURT	0										
TOTAL	66										

# Enforcement Status of Point Source Discharges

In addition, the following cases were referred to enforcement in calendar year 2018. As indicated below, all are under active investigation, Administrative Consent Agreements have been initiated, or the case has been otherwise resolved without enforcement action. Administrative Consent Agreements are likely to contain monetary penalties and corrective actions.

	ENFORCEMENT ACTIVITY IN 2018													
DISCHARGE Type	NUMBER OF CASES REFERRED	Under investigation	Consent Agreement initiated	<b>R</b> ESOLVED WITHOUT ENFORCEMENT										
POTW	4	4	1	1										
NON-POTW	1	2	1	2										
TOTAL	5	6	2	3										

# V. Construction and Funding Needs of POTWs

The ongoing construction and funding needs of Maine POTWs, or municipal treatment plants, are significant.

Affordable financing is required to stop the continued deterioration of sewers, pump stations and treatment facilities to ensure water quality is maintained and improved. Funding needs are addressed through several sources including limited federal state and tribal assistance grants, limited state grants as approved by voters, HUD Community Development Block Grants, USDA Rural Development loans and grants, and the Clean Water State Revolving Fund (CWSRF).

The CWSRF provides low interest loans to municipalities and quasi-municipal corporations such as sanitary districts for construction of wastewater facilities. In addition, the CWSRF can provide funding for public and private nonpoint source management programs. The CWSRF is capitalized by federal grants from EPA that require state matching funds equal to 20% of the federal grant. Through FY 2015 the state match has been funded, almost exclusively, by appropriations of general obligation bonds as approved by voters. With the enactment of P.L. 2013, Chapter 269 (LD 1555) the 126<sup>th</sup> Maine Legislature established a revenue stream, from the State's wholesale liquor contract revenues, for future state match starting in state fiscal year 2015. Funding for the loans can come from a combination of federal capitalization grants, state match, and loan repayment money. The Maine Municipal Bond Bank (MMBB) is the financial manager of Maine's CWSRF and the Engineering Unit of DEP's Division of Water Quality Management administers the technical aspects of the program and the individual projects funded by it.

The primary purpose of the fund is to, "acquire, design, plan, construct, enlarge, repair or improve publicly-owned sewage systems, sewage treatment plants or to implement related management programs." The long-term goal of the CWSRF is to maintain and improve Maine's inventory of municipal sewage facilities in perpetuity. This will ensure preservation of the water quality gains that were realized by the initial construction of these facilities.

A listing of projects funded by the CWSRF program in Calendar Year 2018 is included in Appendix M.

A listing of long-term funding needs of POTWs is included as Appendix N.

# VI. Status of Overboard Discharges

Overboard Discharges (OBDs) are treated discharges to surface waters of domestic pollutants that are not conveyed and treated in municipal or quasi-municipal treatment facilities. Typical OBDs include systems that serve residences, schools, and commercial establishments. OBDs provide the best wastewater treatment where other alternatives, such as septic systems or municipal sewers, are impracticable. Maine law requires removal of OBDs when advancing technological developments have made replacement options possible. Over the last five years, on average, 58 OBDs have been removed annually.

There are two sizes: 1) large OBDs, those licensed to discharge >2,000 gallons per day; and 2) small OBDs, those licensed to discharge <2,000 gallons per day. The large OBDs mostly serve commercial enterprises and schools. The small OBDs mostly serve residential properties. There are two types of OBDs:

Sand filter systems that passively treat wastewater by filtering it through sand where it is biologically and physically treated; and mechanical systems that actively treat wastewater through aeration by growing biological treatment (bacteria) colonies and settling and decanting the treated water.

As of December 31, 2018, there were 825 approved OBDs in the state located in 95 towns and plantations, a reduction of 21 during the past year. 60% of these discharges are located in ten coastal communities (Boothbay, Boothbay Harbor, Bristol, Cherryfield, Georgetown, Harpswell, Portland, South Bristol, Southport and Tremont).

Since 1995, the number of approved OBDs has decreased by 1,329. This decline is due primarily to the OBD licensing and removal program, and to public sewer line extensions. During this time, OBDs have been completely removed from the following 70 municipalities: Alna, Arrowsic, Augusta, Baileyville, Beals, Belfast, Benton, Bremen, Bridgton, Brooklin, Caribou, Carmel, Charleston, Chebeague Island, Chelsea, Chesterville, Cumberland, Cushing, East Machias, Eastport, Enfield, Falmouth, Freeport, Frenchboro, Gorham, Greenville, Hampden, Hancock, Harmony, Hollis, Isle Au Haut, Jonesboro, Kennebunkport, Lewiston, Lubec, Machias, Milbridge, New Gloucester, New Portland, New Vineyard, Norridgewock, North Haven, Oakfield, Oakland, Ogunquit, Old Town, Orland, Oxford, Parsonsfield, Passadumkeag, Pembroke, Penobscot, Perry, Poland Springs, Richmond, Robbinston, Rockland, Roque Bluffs, Saco, Searsport, Sedgwick, Sidney, South Berwick, South Portland, Stacyville, Sullivan, Topsham, Trenton, Verona, Waterville and Wiscasset.

Significant progress was made on Cliff Island and Monhegan Island in 2017 & 2018 to upgrade existing straight pipes and primary treatment OBDs to secondary treatment OBDs or subsurface systems.

#### **OBD** License Status

Currently, less than 5% of all approved OBDs are operating with an expired license or conditional permit. Most expired licenses are in the process of license renewal, system removal/replacement or enforcement action.

## Status of Overboard Discharges

#### **OBD** Compliance Status – **OBD** Inspections

Large OBDs may be inspected at any time of the year but inspections usually occur from April through October. Large OBDs consist of facilities discharging more than 2,000 gallons per day (GPD) and typically consist of schools, restaurants, and lodging facilities. OBDs in the 2,000 GPD or greater category are licensed and permitted as MEPDES (Maine Pollutant Discharge Elimination System) OBDs and have specified monitoring and reporting requirements. Small OBDs—since so many serve seasonal residences - are inspected mainly from June through August. Small OBDs consist of facilities discharging less than 2,000 GPD, usually 300 GPD to 600 GPD and mostly consist of private residences. A small number of commercial establishments or schools also constitute the small OBD population.

If non-compliance is discovered during an inspection, the inspector will indicate the problem or problems and specify corrective actions in the inspection report that is left with the system owner. The system owner is required to correct any identified problems within two weeks and notify the DEP of the correction. If the system owner fails to correct the non-compliance, the DEP will issue a reminder notice, a letter of warning, a notice of violation, or take other enforcement action to compel the system owner to correct the non-compliance. Those OBDs failing an initial inspection will receive additional inspections as needed. Follow-up inspections are conducted to determine if reported corrections have actually been accomplished, or to encourage and/or educate the licensees on how to achieve compliance.

TOTAL NUMBER OF <u>ALL</u> OBD INSPECTIONS IN 2018	883 Inspections of 813 facilities
TOTAL NUMBER OF LARGE OBD INSPECTIONS	28 Inspections of 26 facilities
INSPECTED ONCE	24
INSPECTED TWICE	2
INSPECTED THREE TIMES	0
TOTAL NUMBER OF <u>SMALL</u> OBD INSPECTIONS	855 Inspections of 787 facilities
INSPECTED ONCE	791
INSPECTED TWICE	60
INSPECTED THREE TIMES	4
INSPECTED FOUR TIMES	0

### Large and Small OBD Inspections for 2018

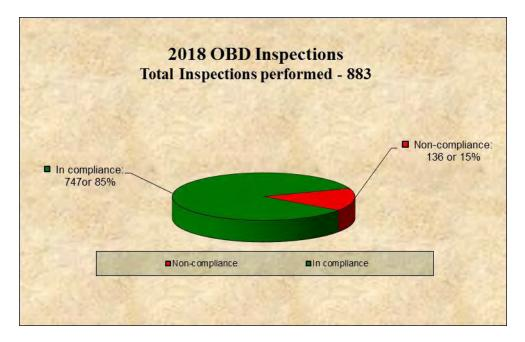
#### **OBD** Compliance Status – **OBD** Inspection Failure

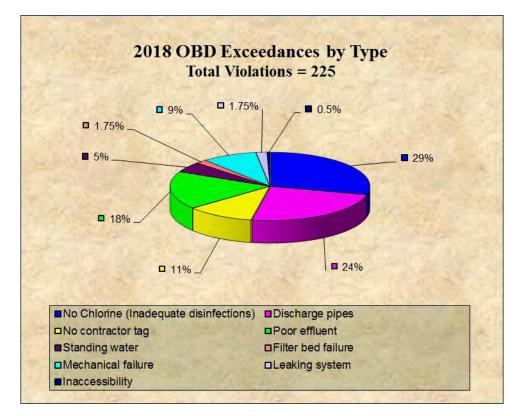
An OBD may fail an inspection for one or more reasons. The usual causes for failures are: lack of chlorine disinfection tablets or other disinfection failure such as old and ineffective chlorine tablets or a non-functioning ultra-violet disinfection unit; missing, broken or short discharge pipes; poor quality effluent; failure of mechanical and/or electrical system components; a flooded chamber; leaking tanks, chambers, pumps or pipes; system inaccessibility; sand filter bed failure; lack of alarms for mechanical systems; and lack of a service contractor tag on mechanical systems (mechanical systems require servicing by certified wastewater operators).

# Status of Overboard Discharges

#### All Overboard Discharge Inspections, Both Large and Small

The following two charts indicate compliance status based on 2018 inspections





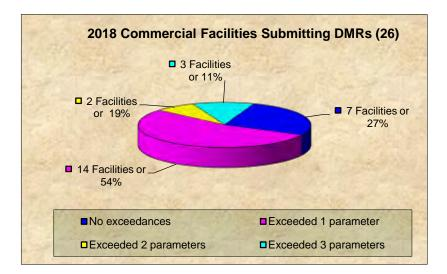
# Status of Overboard Discharges

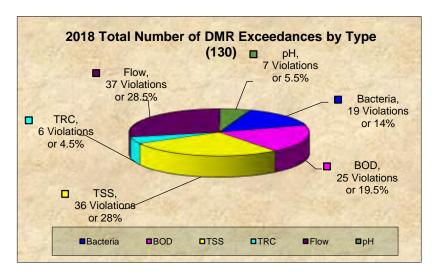
# OBD Compliance Status – Commercial (MEPDES) Facilities Discharge Monitoring Reports

OBDs discharging 2,000 or more gallons per day are required to periodically submit Discharge Monitoring Reports (DMRs) to the DEP. The DMRs indicate the results of effluent monitoring used to determine compliance with effluent limits set in discharge permits. Effluent is sampled and analyzed for seven basic analytical parameters: bacteria, biochemical oxygen demand (BOD) total suspended solids (TSS), discharge flow, settleable solids, total residual chlorine (TRC) and pH. The following two charts indicate the number and type of exceedances for calendar year 2018. When an exceedance is reported to the DEP, the facility is also required to report the cause of the exceedance and the corrective action taken to prevent future occurrences. The DEP follows up with any facility that has not self-corrected the cause of an exceedance to ensure the problem is corrected.

Out of a total of 130 violations of all parameters, three systems were responsible for 85 total violations or 65% of all parameter violations.

Corrective actions have been taken at three facilities. With these corrections, the Department expects that violations from MEPDES facilities will decline noticeably.





# Approved Overboard Discharges, by Location As of December 31, 2018

Town/City	<u>Number</u>	TOWN/CITY	NUMBER
ADDISON	2	DAMARISCOTTA	3
ARUNDEL	4	DEER ISLE	13
BANGOR	2	DRESDEN	2
BAR HARBOR	5	EDDINGTON	2
BATH	9	EDGECOMB	17
BETHEL	1	ELIOT	2
BIDDEFORD	14	ELLSWORTH	1
BLUE HILL	2	EUSTIS	3
BOOTHBAY	81	FAIRFIELD	1
BOOTHBAY HARBOR	36	FARMINGTON	1
BOWDOINHAM	4	FRANKFORT	2
BRADLEY	7	FRIENDSHIP	13
BRISTOL	87	GEORGETOWN	57
BROOKS	1	GOULDSBORO	15
BROOKSVILLE	2	HARPSWELL	45
BRUNSWICK	1	HARRINGTON	5
BUCKFIELD	6	INDUSTRY	1
BURNHAM	1	ISLEBORO	2
BUXTON	1	JONESPORT	7
CALAIS	3	KENNEBUNK	2
CAMDEN	3	KITTERY	2
CAPE ELIZABETH	2	LINCOLNVILLE	2
CASTINE	1	LONG ISLAND	3
CHERRYFIELD	27	MACHIASPORT	2
COLUMBIA FALLS	8	MADISON	3
CRANBERRY ISLES	7	MATINICUS ISLAND	1
CUTLER	3	MEDWAY	1

(Continued on page 17)

# Approved Overboard Discharges, by Location As of December 31, 2018

TOWN/CITY	NUMBER	TOWN/CITY	<b>NUMBER</b>
MONHEGAN	15	TURNER	2
MONTICELLO	1	VASSALBORO	1
MOUNT DESERT	5	VINALHAVEN	7
NEWCASTLE	1	WARREN	1
ORRINGTON	1	WEST BATH	4
OWLS HEAD	10	WEST PARIS	2
PHIPPSBURG	8	WESTPORT	5
PORTLAND	25	WINDHAM	1
PRESQUE ISLE	1	WINSLOW	1
PROSPECT	1	WINTER HARBOR	4
ROCKPORT	1	WINTERPORT	1
SABATTUS	1	WOOLWICH	5
SCARBOROUGH	1	YARMOUTH	11
SOUTH BRISTOL	28	YORK	4
SOUTH THOMASTON	N 4		
SOUTHPORT	93		
SOUTHWEST HARBO	DR 1	TOTAL	825
ST. GEORGE	16		
STANDISH	1		
STEUBEN	1		
STONINGTON	5		
STRONG	1		
SURRY	1		
SWANS ISLAND	1		
THOMASTON	1		
TREMONT	23		
TRESCOTT	1		

# VII. Status of Stormwater Point Source Discharges under the MEPDES Program

In accordance with the Clean Water Act and Maine law, certain types of stormwater discharges are considered point source discharges and are required to obtain a MEPDES permit. These discharges are regulated by one of three types of General Permits issued by the Department. They are: the Municipal Separate Storm Sewer Systems General Permit (MS4), which actually has three separate permits for: municipalities, State or Federal facilities, and Transportation entities MTA/MDOT; the Multi-Sector General Permit (MSGP); and the General Permit for Post Construction Discharge of Stormwater in the Long Creek Watershed (Long Creek GP). These permits are effective for five years from the date of issuance. An expired General Permit continues in force and effect until a new General Permit is issued. The Department intends subsequent reissuance of these General Permits. A summary of each follows.

#### Municipal Separate Storm Sewer System General Permit (MS4 GP)

An MS4 is a stormwater conveyance or system of conveyances including roads with drainage systems, municipal streets, catch basins, curbs, gutters, ditches, human made channels, or storm drains. In order to require a permit, this system must be owned or operated by a municipality or other public entity and be located in an urbanized area as specified by the U.S. Bureau of Census. EPA chose to regulate municipalities within urbanized areas because urban runoff is a major source of water quality impacts.

The Department administers the MS4 program using technical assistance to help permittees develop strategies and implementation plans to comply with permit requirements and program audits to ensure compliance with permit requirements. The Department's MEPDES Stormwater Program Manager meets with the various MS4 stormwater groups to ensure open communication and facilitate permit compliance to ensure that the discharge of pollutants in stormwater is reduced or eliminated to the maximum extent practicable. The most recent MS4 GP was reissued on July 1, 2013, and the Department is currently working on drafting the 2018 MS4 GP. There are 40 entities that require an MS4 GP (30 municipalities, 8 state or federally owned entities, and 2 transportation entities). They are listed below:

#### SMALL MUNICIPAL SEPARATE STORMWATER SEWER SYSTEMS

1.	Auburn	12.	Hampden	23.	Scarborough
2.	Bangor	13.	Kittery	24.	South Berwick
3.	Berwick	14.	Lewiston	25.	South Portland
4.	Biddeford	15.	Lisbon	26.	Veazie
5.	Brewer	16.	Milford	27.	Westbrook
6.	Cape Elizabeth	17.	Old Orchard Beach	28.	Windham
7.	Cumberland	18.	Old Town	29.	Yarmouth
8.	Eliot	19.	Orono	30.	York
9.	Falmouth	20.	Portland		
10.	Freeport	21.	Sabattus		
11.	Gorham	22.	Saco		

#### State or Federally Owned Separate Storm Sewer Systems

- 1. Portsmouth Naval Shipyard
- 2. Southern Maine Community College
- University of Maine Augusta Bangor Campus
- 4. Eastern Maine Community College

- 5. University of Southern Maine
- 6. University of Maine, Orono
- 7. Maine Air National Guard, Bangor
- 8. Dorothea Dix Psychiatric Center

#### Maine Department of Transportation and Maine Turnpike Authority MS4 Systems

- 1. Maine Department of Transportation
- 2. Maine Turnpike Authority

#### Multi-Sector General Permit (MSGP)

The MSGP authorizes the discharge of stormwater associated with industrial activity to surface waters or to an MS4 that connects to Waters of the State. The MSGP regulates 29 sectors of industrial activity (based on SIC codes) and also allows for the regulation of industrial activity not covered in these 29 sectors if the facility contributes to a violation of water quality standards or is a significant contributor of pollutants to waters of the State. The most recent MSGP, was reissued on December 7, 2016. There are approximately 500 entities that are covered by the MSGP.

The Department has administered the industrial stormwater program primarily as an inspection and assistance-based program. In 2018, the program conducted 190 inspections and technical assistance visits.

# General Permit for Post Construction Discharge of Stormwater in the Long Creek Watershed (Long Creek GP).

The Long Creek Watershed is located in the municipalities of South Portland, Westbrook, Portland and Scarborough. In 2009, the Environmental Protection Agency (EPA) designated parcels with impervious surface equal to or greater than 1 acre in size within the Long Creek Watershed as requiring a waste discharge permit to discharge stormwater to Long Creek or its tributaries. EPA administered this determination using the Residual Designation Authority of the Clean Water Act, as Long Creek is not attaining water quality standards due to stormwater runoff from impervious surfaces in the watershed. The Department issued Designation Notices to regulated entities within the watershed in December 2009 requiring the entities to obtain discharge permits. Entities were required to file a Notice of Intent (NOI) for coverage under the Long Creek GP or obtain an Individual Waste Discharge Permit. The Department reissued the Long Creek GP on April 21, 2015.

Currently the program has a total of 108 permittees: 98 covered under the Long Creek GP, four covered under Individual Waste Discharge Permits, and six covered under the MSGP. The Long Creek Watershed Management District administers the implementation of the Long Creek Watershed Management plan approved by the Department. Regulated entities are required to enter into a Participating Landowner Agreement that requires permittees to comply with the implementation of the Long Creek Watershed Management Plan.

# POTW Waste Discharge Licenses as of December 31, 2018 Key to Column Headings

**LOCATION** Municipality in which discharge is located.

**LICENSE #** DEP wastewater discharge license number.

**EXP. DATE** Expiration date of last DEP license issued for the facility.

FLOW Monthly average discharge flow limit, in millions of gallons per day, as approved in last DEP license issued for the facility.

- Type code and base fee category for the facility:
  - 5M POTW, over 5 million GPD or with significant industrial waste
  - 5T Municipal Combined Sewer Overflow (CSO)
  - 6A POTWs, less than 10,000 GPD, with no significant industrial waste
  - 6B POTWs, 10,000 GPD to 100,000 GPD, with no significant industrial waste
  - 6C POTW, 100,000 GPD to 1 million GPD, with no significant industrial waste
  - 6D POTW, 1 million GPD to 5 million GPD, with no significant industrial waste
- **MAJOR** Major discharge facility.
- **CSO** Facility includes combined sewer overflow (CSO) discharge.
- **TOX** Facility is subject to toxics testing.
- **301(h)** 301(h) waiver facility, primary treatment only.
- **PRE** Facility influent is subject to pre-treatment requirements.
- **SURF** Facility discharges to surface water.
- **SUB** Facility discharges through subsurface system.
- **SPRAY** Facility discharges through spray irrigation (i.e., land application) system.

**COMPLIANCE STATUS** Indicates if the facility was in Significant Non Compliance (SNC) or Exceptions List (EL) during the year for the listed parameter(s). A blank space in this column indicates Substantial Compliance. For those facilities that were in SNC or EL a summary of the non-compliance can be found in Appendices J and K. Totals at bottom of column only include highest level of non-compliance per facility.

#### NOTES

TYPE

1. Two licenses are for the discharge of treated landfill leachate. One facility (Brunswick) discharges to surface water, while the other facility (Presque Isle) discharges through a land application system.

- 2. Two licenses (Milbridge and Brownville) are for both surface water and subsurface discharges.
- 3. Five licenses (Jackman, Mars Hill, North Berwick, Norway, and Thomaston) are limited to a seasonal surface water discharge. Thomaston is also licensed for a seasonal land application discharge.
- 4. All land application discharges are seasonal, except for Carrabassett, Greenville, Mapleton and Rangeley, which are licensed to discharge "snowfluent" during the winter.
- 5. One license (Houlton) is for the discharge of sludge lagoon supernatant through a land application system.
- 6. All type 5T licenses are for "stand alone" CSO facilities (that is, facilities that are not licensed as part of a municipal primary or secondary treatment facility).

DEP Report – 2019 Status of Licensed Discharges

# POTW Waste Discharge Licenses as of December 31, 2018 Sorted by Location

Anson (Anson-Madison	W-002710	01/03/18	5.000	5M	X		Х		Х		
Sanitary District)											
Ashland	W-002697	04/16/20	0.300	6C			X		Х		
Auburn	W-000685	9/22/21	0.0	5T		X			Х		
Augusta (Greater Augusta Utility Dist.	W-002695	12/04/20	8.000	5M	Х	X	X	X	Х		
Baileyville	W-002649	12/04/23	0.600	6C					Х		
Bangor	W-001041	06/09/21	18.000	5M	Х	X	Х	Х	Х		
Bar Harbor-DeGregoire Park	W-002584	10/13/20	0.012	6B					Х		
Bar Harbor-Hulls Cove	W-002590	10/13/20	0.150	6C		X	X		Х		
Bar Harbor-Main Plant	W-002591	01/21/21	2.000	6D	Х	X	Х		Х		
Bar Harbor-Mount Desert High School	W-003319	09/03/19	0.009	6B						Х	
Bath	W-002678	06/01/21	3.500	6D	Х	X	Х		Х		
Belfast	W-000569	02/02/21	1.490	6D	Х	X	X		Х		
Berwick	W-000566	01/22/08	1.100	5M	Х		X	X	Х		
Bethel	W-002595	12/03/20	0.340	6C					Х		
Biddeford	W-000683	6/18/19	6.500	5M	Х	X	X	X	Х		
Biddeford-Biddeford Pool	W-007581	09/22/21	0.030	6B					Х		

# POTW Waste Discharge Licenses as of December 31, 2018 Sorted by Location

Bingham	W-001286	04/05/21	0.200	6B						Х		
Blue Hill	W-002628	03/05/20	0.100	6B			Х			Х		
Boothbay Harbor (Bayville Village Corporation)	W-002573	09/16/13	0.015	6C				Х		Х		
Boothbay Harbor-Main Plant	W-002750	10/06/20	0.640	6C	X		Х			Х		
Brewer	W-002679	05/10/21	5.190	5M	X	Х	Х		X	X		
Bridgton	W-007879	04/19/23	0.032	6B							Х	
Brownville	W-000829	12/12/22	0.082	6B						Х	Х	
Brunswick	W-002600	08/04/20	3.850	6D	Х		Х			Х		
Brunswick-Graham Road Landfill	W-004308	9/1/21	0.200	6C						Х		EL
Brunswick-Mere Point	W-008015	9/13/23	0.011	6B							Х	
Bucksport	W-002596	12/21/22	0.460	6C		Х				Х		
Calais	W-002751	11/16/21	1.500	6D	X	Х	Х			X		
Camden	W-002592	12/11/23	1.210	6D	X		X			X		
Canton	W-006445	11/09/21	0.621	6C			X			X		
Cape Elizabeth (Portland Head Light)	W-003157	04/10/17	.0005	6A						Х		

# POTW Waste Discharge Licenses as of December 31, 2018 Sorted by Location

Cape Elizabeth – Ottawa	W-009027	12/11/23	0.0	5T		X			X			
Rd Pump Stn	W-009027	12/11/23	0.0	51		Λ			Λ			
Cape Elizabeth (Portland Water Dist.)	W-006751	12/14/21	0.499	6C			Х		Х			
Caribou-City Facility	W-001001	01/04/22	1.710	6D	Х		Х		Х			
Caribou-Limestone Water & Sewer District	W-006654	07/07/20	1.25	6D	Х		Х		Х			
Carrabassett Valley	W-002781	02/21/22	0.245	6C							Х	
Castine	W-002623	02/03/20	0.200	6C			Х		Х			
Clinton	W-002589	08/10/23	0.350	6C			Х		Х			
Corinna	W-008206	03/02/22	0.110	6C							Х	
Cornish	W-007878	12/21/22	0.007	6A						Х		
Damariscotta-Main Plant (Great Salt Bay Sanitary District)	W-006048	07/05/21	0.268	6C					Х			
Danforth	W-000819	04/09/20	0.049	6B					Х			
Dexter	W-000830	03/05/23	0.273	6C							Х	
Dover-Foxcroft	W-002633	05/04/20	0.800	6C			Х		Х			
Eagle Lake	W-003374	11/02/22	0.146	6C							Х	
East Machias	W-006521	07/31/23	0.026	6A					Х			
East Millinocket	W-009139	10/16/20	2.0	6D	Х		Х		Х			

# POTW Waste Discharge Licenses as of December 31, 2018 Sorted by Location

Eastport-Main Plant	W-002598	11/12/13	0.82	6C				X		Х		
Eastport-Quoddy Village	W-008131	11/18/13	0.050	6B				Х		Х		
Ellsworth – Bayside Rd	W-009082	12/13/22	1.65	6D	Х		X			Х		
Ellsworth-Shore Road	W-003801	03/02/20	0.002	6A						Х		
Falmouth	W-002650	12/04/23	1.560	6D	Х		Х			Х		
Farmington	W-002670	01/18/22	0.900	6C	Х		Х			Х		
Fort Fairfield	W-000694	05/15/22	0.600	5M	Х		Х			Х		SNC
Fort Kent	W-000692	12/13/21	0.430	6C	Х		Х			Х		
Freeport	W-000617	02/03/21	0.750	6C	Х		Х			Х		
Frenchville	W-007676	01/11/21	0.060	6B						Х		
Gardiner	W-002655	10/04/21	4.500	6D	Х	Х	X			Х		
Grand Isle	W-007713	09/01/20	0.080	6B						Х		
Greenville (Moosehead Sanitary District)	W-002119	9/17/19	0.170	6C							Х	
Guilford (Guilford- Sangerville Sanitary District)	W-006792	09/14/20	0.930	6C	Х		X			X		
Hampden	W-007967	12/20/23	0.0	5T		Х				Х		
Hartland	W-000678	05/31/23	1.500	5M	Х		Х		Х	Х		

# POTW Waste Discharge Licenses as of December 31, 2018 Sorted by Location

Houlton (Houlton Water	W-008219	06/02/21	0.075	6B							Х	
Company)												
Houlton (Houlton Water	W-002648	08/22/21	1.500	6D	Х		Х		Х			
Company)												
Howland	W-002632	04/01/21	0.300	6C					Х			
Indian Township-	W-000872	03/02/20	0.095	6B							Х	
Princeton Strip												
(Passamaquoddy Tribe)												
Islesboro-Dark Harbor	W-002726	02/19/21	0.064	6B					Х			
Jackman	W-002696	12/15/19	0.675	6C			Х		Х			
Jay-North Jay	W-002689	05/10/21	0.060	6B			Х		Х			
Kennebunk	W-002585	10/20/21	1.310	6D	X		Х		Х			
Kennebunkport	W-002626	06/18/20	0.700	6C	Х		Х		Х			
Kingfield	W-006272	03/20/17	0.077	6B						Х		
Kittery	W-000389	03/24/11	2.500	6D	X		Х		Х			
Lewiston	W-000684	11/10/20	0.0	5T		X			Х			
Lewiston (Lewiston- Auburn Water Pollution Control Authority)	W-000682	04/11/21	14.200	6D	X	Х	Х	X	Х			
Lewiston-No Name Pond	W-008126	12/21/22	0.004	6A						Х		
Limerick	W-000860	10/02/20	0.110	6C			Х		Х			

# POTW Waste Discharge Licenses as of December 31, 2018 Sorted by Location

Lincoln	W-001479	04/05/21	1.070	6D	Х		Х		Х			
Lisbon	W-002725	12/03/20	2.025	6D	Х		Х		Х			
Livermore Falls	W-002654	09/07/21	2.000	6D			Х		Х			
Lubec	W-006306	11/18/13	0.166	6C				Х	Х			
Machias	W-002674	03/02/21	0.370	6C	Х	X	Х		Х			
Madawaska	W-002602	10/31/19	0.674	6C	Х	Х			Х			
Mapleton	W-008147	12/04/23	0.150	6B							Х	
Mars Hill	W-000842	12/07/22	1.000	6D			Х		Х			
Mattawamkeag	W-007462	03/17/21	0.090	6B					Х			
Mechanic Falls	W-002722	11/04/19	0.490	6C	Х	Х	Х		Х			
Mexico (Rumford-Mexico Sewerage District)	W-002686	12/09/20	2.650	6D	Х		Х		Х			
Milbridge	W-000862	07/07/20	0.070	6B					Х	Х		
Milford	W-008223	03/04/21	0.0	5T		Х			Х			
Millinocket	W-002680	06/07/21	2.330	6D	Х		Х		Х			
Milo	W-002753	03/02/20	0.390	6C			Х		Х			
Monson	W-007155	07/19/23	0.014	6B						Х		

# POTW Waste Discharge Licenses as of December 31, 2018

# Sorted by Location

Mt. Desert-	W-002656	01/07/19	0.080	6B			Х		Х		
Somesville											
Mt. Desert-	W-002657	01/07/19	0.250	6C			Х		Х		
Seal Harbor											
Mt. Desert-	W-002659	02/03/19	0.330	6C			Х		Х		
Northeast Harbor											
Newport	W-000865	12/03/19	0.524	6C			Х		Х		
Nobleboro-Damariscotta	W-007044	12/20/21	0.015	6B					Х		
Mills (Great Salt Bay SD)											
Norridgewock	W-007742	12/09/19	0.193	6C					Х		
North Berwick	W-006267	12/04/17	1.000	6C			Х		Х		
North Haven	W-001671	06/30/19	0.040	6B				X	X		SNC
Northport (Northport Village Corporation)	W-002575	06/29/09	0.063	6B				Х	X		
Norway	W-002647	08/06/23	0.975	6C	Х		X		X		
Ogunquit	W-000449	11/12/23	1.280	6D	X		X		X		
Old Orchard Beach	W-002786	06/01/20	3.500	6D	X		X		X		
Old Town	W-001635	06/14/21	3.500	6D	Х	Х	Х		X		
Old Town-Indian Island (Penobscot Indian Nation)	W-002672	12/04/17	0.070	6B					Х		
Orono	W-002673	12/13/22	1.840	6D	Х	Х	Х		Х		

# POTW Waste Discharge Licenses as of December 31, 2018 Sorted by Location

Oxford	W-009108	06/10/19	0.251	6C					Х			
Paris-South Paris (Paris Utility District)	W-000632	11/20/19	0.650	6C	Х	X	Х		Х			
Patten	W-007775	12/06/23	0.030	6B							Х	
Perry (Pleasant Point) (Passamaquoddy Tribe)	W-002561	12/10/17	0.150	6B					Х			
Pittsfield	W-001477	12/18/19	1.500	6D			Х		Х			
Portland (CSO)	W-008010	03/04/19	0.0	5T		Х			Х			
Portland (Portland Water District) East End	W-002671	03/21/22	19.800	5M	Х	X	Х	X	Х			
Portland-Peaks Island (Portland Water District)	W-007182	10/17/22	0.200	6C			X		Х			
Presque Isle	W-002713	06/05/22	2.310	6D	Х		Х		Х			
Presque Isle-Echo Lake	W-008017	09/11/18	0.004	6A						Х		
Presque Isle-Landfill	W-008088	10/17/22	0.014	6B							Х	
Randolph	W-008074	08/19/19	0.0	5T		X			Х			
Rangeley	W-008086	11/02/23	0.150	6C							Х	
Richmond	W-002616	07/02/23	0.320	6C					Х			
Rockland	W-000681	07/15/21	3.300	5M	Х		Х	X	Х			

# POTW Waste Discharge Licenses as of December 31, 2018 Sorted by Location

Rumford-Rumford Point (Rumford-Mexico Sewerage District)	W-002685	11/02/20	0.019	6B						Х		
Sabattus	W-002624	11/16/21	0.120	6C			Х			Х		
Saco	W-002599	09/19/21	4.200	6D	X	Х	Х			Х		
Sanford	W-000870	08/02/23	8.800	5M	Х	Х	Х		Х	Х		
Scarborough	W-002668	12/17/19	2.500	6D	Х		Х			Х		
Searsport	W-006279	11/18/13	0.200	6C				Х		Х		
Sinclair (Sinclair Sewer District)	W-007814	11/02/21	0.042	6B							Х	
Skowhegan	W-002645	10/13/20	1.65	6D	Х	Х	Х			Х		
Sorrento	W-002280	03/02/22	0.003	6A						Х		
South Berwick	W-002721	06/17/07	0.567	6C			Х			Х		
South Portland	W-001370	09/05/22	9.300	5M	X	Х	Х		Х	Х		
Southwest Harbor Water & Sewer District	W-002676	12/17/19	0.375	6C	Х		Х			Х		
Stonington	W-001475	03/14/08	0.175	6C				Х		Х		
Thomaston	W-002643	09/04/23	0.900	6C	Х		Х			Х	Х	
Unity	W-000478	10/19/22	0.500	6C			Х			Х		

# POTW Waste Discharge Licenses as of December 31, 2018

# Sorted by Location

Van Buren	W-002675	10/03/19	0.560	6C	Х				Х			
Vassalboro-Cemetery Street Facility	W-008102	09/18/20	0.029	6B					Х			
Vassalboro-Main Street Facility	W-002597	09/09/20	0.025	6B					Х			
Vassalboro-North Main Street Facility	W-008101	09/03/20	0.025	6B					X			
Veazie	W-002754	01/09/23	0.350	6C					X			
Vinalhaven	W-008146	04/04/23	0.129	6C			X		X			
Waldoboro	W-008114	06/07/23	0.150	6C							Х	
Wallagrass Plt. (Eagle Lake Water & Sewer Dist)	W-007955	09/20/22	0.006	6A						X		
Warren	W-007023	04/09/20	0.244	6C					X			
Washburn (Washburn Water & Sewer District)	W-007610	04/24/22	0.283	6C			X		X			SNC
Waterville (Kennebec Sanitary Treatment District)	W-000687	10/06/20	12.700	5M	Х	X	X	X	Х			
Wells	W-000653	12/09/19	2.000	6D	Х		X		X			
Westbrook (Portland Water District)	W-001510	07/06/22	4.54	6D	Х	Х	Х	Х	Х			
Whitneyville-Canal Road Facility	W-006551	08/03/20	0.002	6A					Х			
Whitneyville-School Street Facility	W-008099	08/03/20	0.006	6A					Х			

# POTW Waste Discharge Licenses as of December 31, 2018

# Sorted by Location

Wilton	W-002365	06/01/21	0.450	6C	Х		Х		Х		
Winslow	W-008204	03/04/21	0.0	5T		X			Х		
Winter Harbor	W-000562	01/07/21	0.125	6C			Х		Х		
Winterport	W-001480	07/06/22	0.110	6C		X			Х		EL
Wiscasset	W-000370	03/03/20	0.620	6C			Х		Х		
Yarmouth	W-002644	08/08/22	1.310	6D	Х		Х		Х		
Yarmouth-Sea Meadows Subdivision	W-002234	07/20/22	0.028	6B					Х		
York	W-002687	03/02/21	3.000	6D	Х		Х		Х		

	LICENSES	EXP DATE	FLOW	ТҮРЕ	MAJOR	CSO	тох	<b>301(H)</b>	PRE	SURF	SUB	SPRAY	COMPLIANCE
													STATUS
TOTALS	162		216.6		60	34	86	8	13	140	10	15	EL = 2 SNC = 3

#### **APPENDIX B**

## NON-POTW Waste Discharge Licenses as of December 31, 2018

# Key to Column Headings

- **LOCATION** Municipality in which discharge is located.
- LICENSEE Name of license holder.

TYPE

- **LICENSE #** DEP waste water facility/license number.
- **EXP. DATE** Expiration date of last DEP license issued for the facility.
  - Type code and base fee category for the facility:
    - 5J Sanitary wastewater, commercial source
    - 5N Major industrial facility--process wastewater discharge
    - 50 Minor industrial facility--process wastewater discharge
    - 5P Food handling or packaging wastewater
    - 5R Non-contact cooling water
    - 5S Industrial/Commercial source--miscellaneous or incidental non-process wastewater
    - 5U Aquatic pesticide application
    - 5V Snow dump
    - 5X Log storage permit
    - 5Y General Permits: Anti-fouling Paint, Aquatic Herbicides, Pesticides, Aquatic Pesticides and Piscicides for control of Invasive Fishes, Waste Snow
    - 5Z Experimental discharge license
    - 6E Fish rearing facility, less than 100,000 GPD
    - 6F Fish rearing facility, greater than 100,000 GPD
    - 6G Marine aquaculture facility (individual permit)
    - 6H Marine aquaculture facility (general permit)
- MAJOR Major discharge facility.
- **TOX** Facility is subject to toxicity testing.
- **SURF** Facility discharges to surface water.
- **SUB** Facility discharges through subsurface system.
- **SPRAY** Facility discharges through spray irrigation (i.e., land application) system.
- **COMPLIANCE STATUS** Indicates if the facility was in Significant Non-Compliance (SNC) or Exception List (EL) during the year for the listed parameter(s). A blank space in this column indicates Substantial Compliance. For those facilities that were in SNC or EL a summary of the non-compliance can be found in Appendices J and K. Totals at bottom of column only include highest level of non-compliance per facility.

#### **APPENDIX B**

# NON-POTW Waste Discharge Licenses as of December 31, 2018

#### NOTES

- 1. The eighteen type 5J licenses break down as follows: eight are for seasonal land application discharges from commercial campgrounds/summer camps/school; four are for land application discharges from trailer parks; five are for seasonal land application discharges of treated septage effluent; and one is for the year-round subsurface discharge of treated septage effluent.
- 2. The following five licenses are for both surface water and seasonal land application discharges: Houlton—Tate & Lyle Ingredients Americas; Cherryfield—Jasper Wyman; Cherryfield—Cherryfield Foods; Deblois—Jasper Wyman & Sons; and Hancock—Hancock Foods.
- 3. The following four licenses include approvals for thermal mixing zones: Baileyville (stud mill)—Woodland Pulp, LLC; Millinocket—Katahdin Paper; Rumford—Mead Paper; and Westbrook—SD Warren.
- 4. The following seven licensed facilities are currently shut down and are not discharging: Baileyville Woodland Pulp (former OSB Mill), Belgrade – Pat Jackson, Inc.; LLC; Caribou - WPS New England Generation; Millinocket – Great Northern Paper Co, LLC.; Orrington – Mallinckrodt, LLC.; Phillips - DIFW; and South Bristol - South Bristol Wharf LLC.
- 5. The following licensed facility is currently in operation but is not discharging: Lisbon Maine Electronics.
- 6. The following licensed facility has never been in operation: Belgrade Pat Jackson.
- 7. The following two facilities are licensed for the discharge of treated groundwater from a groundwater remediation project: Waldoboro Osram Sylvania; and Lisbon Maine Electronics.
- 8. All land application discharges are seasonal, except for Mars Hill Pineland Farms Potato Company, Inc., which is licensed to discharge "snowfluent" during the winter.
- 9. The Bath Bath Iron Works license includes a snow dump discharge to tidewater.
- 10. The following six facilities are licensed as concentrated animal feeding operations (CAFOs): Clinton Flood Brothers Inc., Rogers Farm, The Wright Place, Caverly Farms LLC; Fort Fairfield Pineland Farms Natural Meat Inc.; and Exeter Stonyvale Inc.
- 11. Westbrook City of Westbrook School Department is licensed for subsurface and land application discharges of geo thermal bleed water.

DEP Report – 2019 Status of Licensed Discharges

Location	Licensee	License #	Exp. Date	Туре	Major	Tox	Surf	Sub	Spray	Comments	<b>Compliance Status</b>
		•	1					•			
Anson	Eagle Creek Madison Hydro, LLC	W-008062	06/10/19	5R			X			Anson Hydro Project; 108,000 GPD non-contact cooling water	
Athens	Maine Wood Pellet Company, LLC	W-009127	06/08/20	5R			X			24,500 GPD cooling tower blowdown from wood pellet manufacturing facility.	
Auburn	Auburn Water District	W-009100	04/03/23	5U			Х			Algaecide treatment, Lake Auburn	
Auburn	Pioneer Plastics	W-007876	09/21/21	58		Х	Х			Plastics manufacturer; 1.2 MGD non- contact cooling water	
Augusta	Dept. of Inland Fisheries & Wildlife	W-002034	03/20/20	6F			X			Governor Hill Fish Hatchery; 1.2 MGD process water discharge	SNC
Baileyville	Domtar Maine LLC	W-008073	06/10/19	5R			X			Grand Falls Hydro Project; 100,000 GPD non-contact cooling water	
Baileyville	Woodland Pulp LLC	W-008072	03/17/19	5R			X			Woodland Hydro Project; 194,000 GPD non-contact cooling water	
Baileyville (Woodland)	Woodland Pulp LLC	W-000508	05/14/23	5R			X			Stud mill and oriented strand board mill; 15 MGD non-contact cooling water; 160,000 GPD boiler blowdown, softener backwash & cooling waters	
Baileyville (Woodland)	Woodland Pulp, LLC	W-002766	06/02/19	5N	Х	Х	X			Kraft pulp and paper mill; 40 MGD process water, sanitary waste water, landfill leachate & storm water discharges; 5.6 MGD cooling & misc storm water discharge	
Baldwin	Brookfield WhitePine Hydro, LLC	W-000582	06/15/23	5R			X			Hiram Hydro Project; 203,000 GPD non-contact cooling water	

Location	Licensee	License #	Exp. Date	Туре	Major	Tox	Surf	Sub	Spray	Comments	<b>Compliance Status</b>
Bath	Bath Iron Works	W-000671	07/11/21	5R			X			Ship building facility; 0.84 MGD non- contact cooling water; misc. dry dock & ship discharges; and snow dump	
Beals	Carver Shellfish Inc.	W-007803	02/04/20	5P			X			discharge to tidewater Clam processing facility; 2,000 GPD process water discharge	
Beals	Down East Institutute for Applied Marine Research & Educ	W-009188	09/04/23	55			X			72,000 GPD flow through sea water, clean up wastewater and wastewater from reverse osmosis treatment system.	
Belfast	Moore's Septic	W-008259	11/06/22	5J					X	Treated wastewater from septage dewatering, spray irrigation, seasonal.	
Belfast	Penobscot McCrum LLC	W-004897	05/02/23	50			X			Potato processing facility; 100,000 GPD process water discharge; 75,000 GPD non-contact cooling water discharge	SNC
Belgrade	Pat Jackson Inc.	W-008019	12/03/19	5J					X	Discharge of treated septage effluent, seasonal	
Biddeford	The Maine Water Company	W-002545	10/05/20	58			X			Drinking water treatment facility; 150,000 GPD filter backwash water discharge	
Biddeford	The Mills at Pepperell LLC	W-002790	01/03/22	5R			Х			Textile mill; 110,000 GPD non- contact cooling water	
Biddeford	University of New England	W-008109	11/19/20	6F			X			Marine science and research center; 0.72 MGD treated marine lab and marine mammal rehabilitation center waste water	
Bingham	Cooke Aquaculture USA, Inc	W-007577	09/01/20	6F			Х			Commercial salmon; 11.25 MGD process waste water discharge	
Brewer	R&K Mobile Home Park, LLC	W-003601	10/16/20	5J					Х	Commercial trailer park; 8,500 GPD sanitary waste water discharge	

Location	Licensee	License #	Exp. Date	Туре	Major	Tox	Surf	Sub	Spray	Comments	<b>Compliance Status</b>
Bridgton	Lakeside Pines Campground Inc	W-008256	03/11/21	58					X	5,000 GPD Commercial campground, sanitary wastewater discharge	
Bridgton	Winona Camps Inc.	W-006784	12/21/22	5J					X	Commercial camp ground; 10,000 GPD sanitary waste water discharge	
Bridgton	Woodisgoodlan d, LLC	W-007708	07/09/23	5J					X	Commercial camp ground; 40,725 GPD sanitary waste water discharge	
Brunswick	Brookfield WhitePine Hydro, LLC	W-000571	06/15/23	5R			X			Brunswick Hydro Project; 586,000 GPD non-contact cooling water	
Brunswick	Brunswick- Topsham Water District	W-002631	11/02/23	58			X			Drinking water treatment facility; 40,000 GPD filter backwash discharge	
Bucksport	Bucksport Generation, LLC	W-000598	10/15/20	58	Х		X			72.0 MGD cooling water, 2 MGD treated landfill leachate & stormwater runoff	
Bucksport	Webber Tanks, Inc.	W-002566	09/02/20	58			X			Fuel oil terminal/transfer facility; storm water discharge	
Buxton	Brookfield WhitePine Hydro, LLC	W-000578	06/15/23	5R			Х			Skelton Hydro Project; 859,000 GPD non-contact cooling water	
Caribou	Loring Development Authority	W-007926	05/06/19	58			X			Drinking water treatment facility; 8,000 GPD filter backwash discharge	
Caribou	Merlin One, LLC	W-000638	12/01/19	5R			Х			Caribou Generating Station; 31 MGD non-contact cooling water & misc. discharges	
Casco	Dept. of Inland Fisheries & Wildlife	W-002038	12/04/22	6F			X			Casco Fish Hatchery; 2.9 MGD process waste water discharge	SNC

Location	Licensee	License #	Exp. Date	Туре	Major	Tox	Surf	Sub	Spray	Comments	<b>Compliance Status</b>
Castine	Maine Maritime Academy	W-009148	06/07/21	5R			X			720,000 GPD non-contact cooling water from engine repair facility	
Cherryfield	Cherryfield Foods, Inc.	W-006234	03/02/20	5P			X		Х	Blueberry processing facility; 0.1 MGD process water discharge; 0.27 MGD non-contact cooling water discharge	
Cherryfield	Jasper Wyman & Sons	W-000645	07/07/20	5P			X		X	Blueberry processing facility; 0.1 MGD process water discharge; 0.27 MGD non-contact cooling water discharge	
China	BioRenewable Fuels, Inc	W-008255	08/28/17	50					X	Commercial process water, spray irrigation and snow making.	
Clinton	Caverly Farms LLC	W-009033	10/17/19	58			X			CAFO	
Clinton	Flood Brothers Inc.	W-009024	03/03/19	58			X			Concentrated animal feeding operations (CAFO); stormwater and process waste water	
Clinton	Rogers Farm	W-009036	07/21/19	58			Х			CAFO	
Clinton	The Wright Place	W-009035	07/16/19	55			X			CAFO	
Cutler	US Navy-Naval Communication Unit	W-003318	06/10/21	5R			X			Electrical generating plant; 1.584 MGD non-contact cooling water; misc. stormwater, boiler blowdown and contact cooling water discharges	
Damariscotta	Lake Pemaquid Inc.	W-003271	12/04/23	5J					X	Commercial camp ground; 67,900 GPD sanitary waste water discharge	
Deblois	Jasper Wyman & Sons	W-008269	12/06/23	5P			X		Х	Blueberry processing facility; 148,000 GPD process water and storm water discharges	
Denmark	Wyonegonic Camps	W-007602	12/21/22	5J					Х	Commercial camp ground; 7000 GPD sanitary waste water discharge	

Location	Licensee	License #	Exp. Date	Туре	Major	Tox	Surf	Sub	Spray	Comments	<b>Compliance Status</b>
Dover-Foxcroft	Dover-Foxcroft Water District	W-007330	08/02/23	58			X			Drinking water treatment facility; 15,000 GPD filter backwash discharge	
Dover-Foxcroft	Mayo Mills Holdings, LLC	W-009133	09/11/20	58			X			24,000 GPD geothermal bleed water, 24,000 GPD artesian well flow relief	
East Machias	Cooke Aquaculture USA, Inc	W-007149	11/13/20	6F			Х			Commercial salmonid hatchery (Gardiner Lake); 10.08 MGD process water discharge	
East Machias	Downeast Salmon Federation, EMARC	W-009088	05/16/17	6F			X			Fin Fish Hatchery & Fish rearing facility	
East Machias	Downeast Salmon Federation	W-009187	08/13/23	5Z			X			Deposition of clam shells in Richardson Brook as calcium to mitigate acidification.	
East Millinocket	Great Lakes Hydro America, LLC	W-008076	12/04/23	5R			Х			East Millinocket Hydro Project; 30,240 GPD non-contact cooling water	
East Millinocket	Great Lakes Hydro America, LLC	W-008077	12/04/23	5R			Х			Dolby Hydro Project; 364,320 GPD non-contact cooling water	
Eliot	Autowash Inc.	W-008225	1/3/22	5S				Х		Commercial car wash	
Ellsworth	Black Bear Hydro Partners LLC	W-008065	6/10/19	5R			Х			Ellsworth Hydro Project; 200,160 GPD non-contact cooling water	
Ellsworth	City of Ellsworth	W-008266	09/12/22	58					X	Lagoons for drinking water backwash	
Ellsworth	Green Lake National Fish Hatchery	W-000721	08/03/20	6F			Х			Federal salmonid hatchery; 19.4 MGD process water discharge	
Ellsworth	Patten Pond KOA	W-003294	08/28/22	5J					Х	Commercial camp ground; 15,000 GPD sanitary waste water discharge	

Location	Licensee	License #	Exp. Date	Туре	Major	Tox	Surf	Sub	Spray	Comments	<b>Compliance Status</b>
Embden	Brookfield White Pine Hydro, LLC	W-000574	06/15/23	5R			X			Williams Hydro Project; 504,000 GPD non-contact cooling water	
Embden	Dept. of Inland Fisheries & Wildlife	W-002029	10/11/22	6F			Х			Ela Fish Rearing Station; 4.75 MGD process water discharge	SNC
Enfield	Bangor-Pacific Hydro Associates	W-007529	06/10/19	5R			Х			West Enfield Hydro Project; 403,200 GPD non-contact cooling water	
Enfield	Dept. of Inland Fisheries & Wildlife	W-002032	12/05/16	6F			X			Cobb State Fish Hatchery; 4.75 MGD process water discharge	
Eustis	KEI (Maine) Power Mgmt LLC	W-008080	03/12/19	5R			Х			Eustis Hydro Project; 7,200 GPD non- contact cooling water	
Exeter	Stonyvale Inc	W-009034	07/16/19	58			X			CAFO	
Fairfield	S. D. Warren- Somerset Plant	W-000385	12/04/20	5N	Х	Х	X			Kraft pulp and paper mill; 46.5 MGD discharge of process water, sanitary waste water, non-contact cooling water, treated landfill leachate water, and treated residuals storage pad leachate water	
Fort Fairfield	Pineland Farms Natural Meats Inc	W-009002	12/04/23	58			Х			Concentrated animal feeding operation (CAFO); stormwater & process waste water	
Fort Fairfield	ReEnergy Fort Fairfield, LLC	W-007365	06/09/21	58			X			Wood fired generating facility; 68,160 GPD non-contact cooling water, boiler blowdown water, water treatment & ion exchange backwash water	
Fort Fairfield	Tri-Community Recycling & Sanitary Landfill	W-008246	08/07/22	5J					Х	750,000 GPY discharge from septage dewatering operation, seasonal	

Location	Licensee	License #	Exp. Date	Туре	Major	Tox	Surf	Sub	Spray	Comments	<b>Compliance Status</b>
Franklin	Franklin Processing, Inc	W-007755	03/02/20	5P					X	Blueberry processing facility; process water discharge	
Franklin	University of Maine—CCAR	W-007642	05/10/21	6F			X			Aquaculture research facility; 1.27 MGD process water discharge	
Frenchville	Mtn. Springs Trout Farm	W-008125	09/21/20	6F			Х			Fish hatchery; 0.65 MGD process water discharge	
Fryeburg	Maine Pure	W-008254	12/09/20	58				X		1,500 GPD treated bottle wash water	
Gardiner	Gardiner Water District	W-000953	11/02/23	58			X			Drinking water treatment facility; 20,000 GPD filter backwash discharge	
Gardiner	KEI (Maine) Power Mgmt LLC	W-008081	03/06/19	5R			X			American Tissue Hydro Project; 7,200 GPD non-contact cooling water	
Gouldsboro	Maine Fair Trade Lobster, LLC	W-000791	10/10/23	5P			X			Lobster processing facility: 272,000 GPD process water discharge	SNC EL
Gouldsboro	Palom Aquaculture	W-009080	05/09/18	6F			X			Atlantic Salmon fish rearing facility, 8.5 MGD, Sand Cove, Prospect Harbor	
Grand Lake Stream Plt.	Dept. of Inland Fisheries & Wildlife	W-002037	08/06/19	6F			X			Grand Lake Stream Fish Hatchery; 2.9 MGD process water discharge	
Gray	Dept. of Inland Fisheries & Wildlife	W-002031	04/19/22	6F			X			Dry Mills Fish Hatchery; 1.92 MGD process water discharge	SNC
Gray	Pineland Farms Dairy Company Inc	W-008262	12/17/18	58					Х	Untreated creamery process wastewater, spray/snow irrigation	
Hampden	Cold Brook Energy	W-000563	10/05/21	58			X			Fuel oil terminal/transfer facility; storm water discharge	
Hancock	Eastern Maine Mussel Corp	W-009031	04/10/19	5P				Х		Mussel processing facility; 24,500 GPD process waste water	

Location	Licensee	License #	Exp. Date	Туре	Major	Tox	Surf	Sub	Spray	Comments	<b>Compliance Status</b>
		•						•			
Hancock	Hancock Foods	W-003145	03/02/20	5P			Х		Х	Blueberry processing facility; 0.025	
										MGD process water discharge	
Hancock	Merrill	W-007792	05/13/20	5P					Х	Blueberry processing facility; 72,000	
	Blueberry									GPD process water discharge	
	Farms										
Harrison	Roderick Dyer	W-008124	04/19/22	5J				Х		1800 GPD treated septage leachate	
										discharge, year-round	
Hartland	Tasman Leather	W-001915	06/03/19	5R			Х			Leather tanning facility; 500,000 GPD	
	Group LLC							-		non-contact cooling water	
Hermon	Hermon Car	W-008234	06/02/21	5S				Х		Commercial car wash; 1,000 GPD	
	Wash									wash water discharge	
Hermon	Hermon MHP,	W-007690	12/14/23	5J					Х	Commercial trailer park; 4,500 GPD	
	LLC									sanitary waste water discharge	
Hollis	Brookfield	W-000581	06/15/23	5R			Х			Bar Mills Hydro Project; 67,000 GPD	
	WhitePine									non-contact cooling water	
	Hydro, LLC										
Hollis	Nestle Water	W-008248	11/02/23	5S					Х	Water bottling facility; 981,000 GPW	
	North America									process water, boiler blowdown water	
	Inc									& chiller/cooler water	
Hollis	Pierce	W-008127	06/17/20	6F			Х			Commercial fish hatchery; 1.5 MGD	
	Associates Inc.									process waste water	
Houlton	Tate & Lyle	W-000940	12/20/18	5N		Х	Х		Х	Starch processing facility; 0.04 MGD	
	Ingredients									process water discharge; 0.05 MGD	
	Americans Inc.									non-contact cooling water discharge	
Indian Stream	Brookfield	W-000572	06/15/23	5R			Х			Indian Pond Hydro Project; 3.89	
Twp.	WhitePine									MGD non-contact cooling water	
	Hydro, LLC										
Jay	Verso Corp	W-000623	12/04/22	5N	Х	Х	Х			Kraft pulp and paper mill; 51 MGD	
										discharge of process water, sanitary	
										waste water, contact and non-contact	
										cooling waters, landfill leachate, and	
										stormwater	
Jonesboro	Maine Wild	W-008236	06/01/21	5P					Х	Blueberry processing facility; process	
	Blueberry Co.									water discharge	

Location	Licensee	License #	Exp. Date	Туре	Major	Tox	Surf	Sub	Spray	Comments	<b>Compliance Status</b>
		W. 000150	10/00/00		1 1						
Jonesport	Moosabec	W-008152	12/20/23	5P			Х			Shellfish processing facility; 32,000	
Kenduskeag	Mussels, Inc. Cram Properties	W-003618	11/04/18	5J					X	GPD process water discharge Commercial mobile home park; 8700	
Kelluuskeag	LLC	W-005018	11/04/10	55					Λ	GPD sanitary waste water discharge	
Kingfield	Town of Kingfield (Nestle)	W-008249	11/02/23	58				Х		Drinking water bottling facility; 50,000 GPD process waste water, plus boiler blowdown and non-contact cooling waters	
Kittery	Portsmouth Naval Shipyard	W-003445	07/11/21	5R			X			Submarine repair & overhaul facility; 33 MGD non-contact condenser & compressor cooling water; misc. dry dock dewatering water & stormwater discharges	
Lewiston	Brookfield WhitePine Hydro, LLC	W-007658	06/15/23	5R			Х			Lewiston Falls Hydro Project; 700,000 GPD non-contact cooling water	
Limerick	Ledgemere Hydro, LLC	W-008059	02/06/19	5R			X			Ledgemere Hydro Project; 22,320 GPD non-contact cooling water	
Lincoln Paper & Tissue, LLC	Lincoln	W-000381	08/21/16	50			Х			19.3 MGD Treated process wastewater, Cooling water and Stormwater	
Lincoln Plt.	Aziscohos Reservoir Company	W-007582	12/19/23	5R			X			Aziscohos Hydro Project; 270,000 GPD non-contact cooling water	
Lincolnville	Hobo, LLC d/b/a Cellar Door Winery, Inc	W-008264	09/19/21	58				Х		2,000 GPD process wastewater from winery to three sub-surface disposal systems	
Lisbon	Maine Electronics Inc.	W-007759	07/13/20	58		Х	X			Decommissioned circuit board manufacturing facility; 79,000 GPD discharge from DEP-approved GW remediation project	

Location	Licensee	License #	Exp. Date	Туре	Major	Tox	Surf	Sub	Spray	Comments	<b>Compliance Status</b>
Lisbon	Miller Hydro Group	W-007590	06/10/19	5R			X			Worumbo Hydro Project; 1.015 MGD non-contact cooling water	
Livermore Falls	ReEnergy Livermore Falls LLC	W-007705	07/06/21	58			Х			Wood fired generation facility; 175,000 GPD cooling tower blowdown water and misc. process water & stormwater discharges	
Machias	Maine Wild Blueberry Co	W-008253	12/04/20	5P					X	Spray irrigation, blueberry processing facility	
Machias	Maine Wild Blueberry Co.	W-006137	03/15/21	5R			Х			Blueberry processing facility; 70,000 GPD non-contact cooling water	
Machiasport	True North Maine Inc.	W-007951	04/04/23	5P			X			Salmon processing facility; 0.021 MGD process water discharge	
Madawaska	Twin Rivers LLC	W-002727	03/17/20	5N	Х	Х	X			Pulp and paper mill; 15 MGD discharge of process water, landfill leachate water, non-contact cooling water, filter backwash water, and stormwater	
Madison	Eagle Creek Madison Hydro, LLC	W-008063	06/10/19	5R			X			Abenaki Hydro Project; 155,000 GPD non-contact cooling water	
Madison	Madison Paper Industries	W-002006	06/15/21	58			X			Pulp & paper mill; 10.8 MGD vacuum seal and non-contact cooling water; 2.0 filter backwash discharge	
Madison	Somerset Acquisitions, LLC	W-009157	03/21/22	58			Х			10.8 MGD non-process, non-contact cooling water, filter backwash, compressor cooling and vacuum seal water	
Mars Hill	J&D McCrum Farm	W-008230	08/19/21	5P					X	Potato processing facility; process waste water discharge	
Mars Hill	Pineland Farms Potato Co. Inc.	W-007949	12/01/19	5P					X	Potato processing facility; process waste water discharge	
Masardis	Algonquin Northern Maine GenCo	W-008069	12/01/19	5R			X			Squa Pan Hydro Project; 4,800 GPD non-contact cooling water	

Location	Licensee	License #	Exp. Date	Туре	Major	Tox	Surf	Sub	Spray	Comments	<b>Compliance Status</b>
Mattawamkeag	Great Lakes Hydro America, LLC	W-008075	12/04/23	5R			X			Mattaceunk Hydro Project; 144,000 GPD non-contact cooling water	
Mexico	Town of Mexico	W-009029	02/04/20	5V				Х		Snow dump; discharge to mapped sand and gravel acquifer	
Milford	Black Bear Hydro Partners LLC	W-002570	03/12/19	5R			X			Milford Hydro Project; 18,000 GPD non-contact cooling water	
Millinocket	Great lakes Hydro America, LLC	W-009101	06/06/23	5R			X			Millinocket Hydro station, 22,000 GPD non-contact cooling water and stormwater run off	
Millinocket	Katahdin Paper, LLC	W-002227	05/26/16	5N	Х	X	X			Pulp and paper mill; 43 MGD process water discharge; 85 MGD non-contact condenser cooling water discharge; 15 MGD bearing and pump cooling water discharge; misc. stormwater discharge	
Monmouth	Tex-Tech Industries	W-000631	09/03/19	5R			X			Textile mill; 85,000 GPD non-contact cooling water	
Moosehead Jct. Twp.	Aqua Maine Inc.	W-008087	01/20/20	58				Х		Drinking water treatment facility; 2,500 GPD filter backwash discharge	
Moscow	Brookfield WhitePine Hydro, LLC	W-000573	06/15/23	5R			X			Wyman Hydro Project; 573,000 GPD non-contact cooling water	
Mount Vernon	S&K Properties (d/b/a Camp Laurel)	W-003269	03/20/23	5J					X	Commercial camp ground; 15,000 GPD sanitary waste water discharge	
Nashville Plantation	Irving Forest Products Inc	W-008263	05/22/19	58				Х	Х	8K GPD subsurface boiler blowdown; 271,500 GPW hot pond water, floor drain and/or boiler blowdown	
New Gloucester	Dept. of Inland Fisheries & Wildlife	W-002030	11/06/19	6F			X			New Gloucester Fish Rearing Ponds; 3.0 MGD process water discharge	

Location	Licensee	License #	Exp. Date	Туре	Major	Tox	Surf	Sub	Spray	Comments	<b>Compliance Status</b>
New Gloucester	Greenstone Precast, LLC d/b/a Durastone	W-008265	12/01/2021	58				X		300 GPD Commercial stone wash water	
New Sharon	AAA Interstate Septic Service	W-009012	11/02/23	5J					X	15,000 GPD septage dewatering spray irrigation	
New Sharon	New Sharon Water District	W-007693	04/03/19	58			Х			Drinking water treatment facility; 6,000 GPD filter backwash discharge	
Newport	RSU 19, Nokomis Regional High School	W-007162	08/20/23	5J					X	33,000 GPD sanitary wastewater spray irrigation	
North Berwick	United Technologies/Pr att & Whitney	W-002749	12/04/17	5N		Х	X			Jet engine parts manufacturer; 50,000 GPD process water discharge	
North Haven	Town of North Haven	W-008142	07/19/23	58			Х			Drinking water treatment facility; 2000 GPD filter backwash discharge	
Oakland	Messalonskee Stream Hydro LLC	W-000585	06/10/19	5R			X			Oakland (M2) Hydro Project; 48,000 GPD non-contact cooling water	
Oakland	Messalonskee Stream Hydro LLC	W-000577	06/10/19	5R			Х			Rice Rips (M3) Hydro Project; 26,900 GPD non-contact cooling water	
Old Town	MFGR, LLC	W-002226	10/12/21	50	Х	Х	X			Kraft pulp and paper mill; 24.4 MGD discharge of process water and treated landfill leachate water; non-contact cooling water, misc. filter backwash and hydro station cooling water discharges	
Old Town	Old Town Community Pool	W-009097	07/19/23	58			X			3,500 gallons, intermittent discharge (every 60 days) non-process filter backwash	
Old Town	Old Town Water District	W-007706	10/19/20	58			Х			Drinking water treatment facility; 95,000 GPD filter backwash discharge	

Location	Licensee	License #	Exp. Date	Туре	Major	Tox	Surf	Sub	Spray	Comments	<b>Compliance Status</b>
			I	1			1	1	1		
Orland	Craig Brook Nat'l Hatchery	W-001285	02/02/15	6F			Х			Federal salmonid hatchery; 3.5 MGD process water discharge	SNC EL
Orland	G.M. Allen & Sons, Inc	W-007791	05/13/20	5P					X	Blueberry processing facility; 67,880 GPA process water discharge	
Orono	Orono-Veazie Water District	W-007954	04/09/20	58			Х			Drinking water treatment facility; 92,000 GPD filter backwash discharge	
Orrington	Mallinckroot	W-001048	07/03/18	5N			X			Chlorine manufacturing facility; 0.15 MGD process water discharge	
Orrington	Penobscot Energy Recovery Co.	W-006893	09/17/19	50			X			Refuse fired generating facility; 22,500 GPD non-contact cooling water; boiler blowdown water, misc. process waters	
Oxford	MGA Cast Stone Inc	W-008258	01/05/21	58				Х		Treated concrete block wash water	
Palermo	Dept. of Inland Fisheries & Wildlife	W-002035	09/07/22	6F			X			Palermo Fish Rearing Station; 4.75 MGD process water discharge	
Parsonsfield (Kezar Falls)	Kezar Falls Hydro LLC	W-008060	02/03/19	5R			X			Kezar Falls Hydro Project; 22,320 GPD non-contact cooling water	
Perry	Passama- quoddy Water District	W-007568	07/07/20	58			Х			Drinking water treatment facility; 45,000 GPD filter backwash discharge	
Phillips	Dept. of Inland Fisheries & Wildlife	W-002036	05/04/20	6F			X			Phillips Fish Rearing Station; 0.36 MGD process water discharge	
Pierce Pond Township	Nestle Waters, N.A., Inc	W-000905	09/06/21	6F			X			Dead River Hathery, commercial fish hatchery and rearing station; 1.5 MGD process water discharge	
Plymouth	Soil Preparation, Inc.	W-007882	05/06/19	5J					Х	Septage dewatering and composting facility; 20,000 GPD discharge, seasonal	EL

Location	Licensee	License #	Exp. Date	Туре	Major	Tox	Surf	Sub	Spray	Comments	<b>Compliance Status</b>
Portland	B&G Foods of North America	W-000980	10/17/19	5R			X			Baked bean processing facility; 460,000 GPD non-contact cooling water	
Portland	Fresh Atlantic USA	W-009008	04/20/23	5P			X			Sea urchin processing facility; 12,100 GPD process water discharge	
Portland	I.S.F. Trading Company	W-007808	02/06/20	5P			X			Sea urchin and shrimp processing facility; 23,000 GPD process water discharge	
Presque Isle	Eugene & Heidi Knight (d/b/a Golden Gate Park)	W-008159	08/02/23	5J					X	Commercial mobile home park; 44,000 GPD sanitary waste water discharge	
Presque Isle	McCain Foods USA, Inc.	W-008085	06/02/20	5N		Х	X			Potato processing facility; 4.0 MGD process water and sanitary waste water	
Presque Isle	Presque Isle Water District	W-002618	10/17/19	58			X			Drinking water treatment facility; 180,000 GPD filter backwash discharge	
Rangeley	Cooke Aqualculture USA, Inc	W-004701	10/20/20	6F			X			Commercial salmon hatchery; 12 MGD process water discharge	
Raymond	Auto Bath	W-008260	09/05/23	58				X	X	Car wash, 12,500 GPD, seasonal spray irrigation	
Rockland	Dragon Products Co. LLC	W-009025	09/13/23	5R			X			Cement transfer terminal; 113,000 GPD non-contact cooling water and treated condensate water discharge	
Rockland	Dupont Nutrition, USA	W-001999	11/02/22	5R			X			Carageenan manufacturing facility; 12.1 MGD contact and non-contact cooling water discharge	
Rockport	Maine Water Company	W-008267	07/14/22	58				X	X	Drinking water fileter backwash and seasonal spray irrigation. 1 million gallons per week.	

Location	Licensee	License #	Exp. Date	Туре	Major	Tox	Surf	Sub	Spray	Comments	<b>Compliance Status</b>
Rumford	Catalyst Paper Operations, Inc	W-000955	12/04/22	5N	Х	X	X			Kraft pulp and paper mill (formerly Boise Cascade); 34 MGD process water & landfill leachate water discharge; 47 MGD non-contact cooling water discharge	
Rumford	Rumford Falls Hydro LLC	W-008083	12/19/23	5R			X			Rumford Falls Hydro Project; 145,000 GPD non-contact cooling water	
Saco	Brookfield WhitePine Hydro, LLC	W-000584	06/15/23	5R			X			Cataract Hydro Project; 196,000 GPD non-contact cooling water	
Sanford	Evonik LLC	W-001914	11/02/20	5R			X			Plastics manufacturing facility; 300,000 GPD non-contact cooling water	
Scarborough	Bayley's Quality Seafood	W-000990	08/14/23	5P			X			Shellfish processing facility; 63.525 GPD seafood processing waste water discharge	
Searsmont	Robbins Lumber Inc/Georges River Energy, LLC	W-008268	07/20/22	55			X			Boiler and cooling tower blow down from biomass and electric power plant	
Searsport	C.H. Sprague & Son, Inc.	W-002564	04/08/20	5S			X			Fuel oil terminal/transfer facility; storm water discharge	
Searsport	GAC Chemical Corporation	W-002530	02/02/21	58			X			Industrial chemical manufacturer (formerly General Alum); 124,000 GPD non-contact cooling water, process water, and storm water discharges	
Searsport	Irving Oil Terminals, Inc.	W-001373	04/07/20	58			Х			Fuel oil terminal/transfer facility; storm water discharge	
Searsport	Irving Oil Terminals, Inc.	W-000942	04/07/20	58			Х			Fuel oil terminal/transfer facility; storm water discharge	

Location	Licensee	License #	Exp. Date	Туре	Major	Tox	Surf	Sub	Spray	Comments	<b>Compliance Status</b>
Skowhegan	Brookfield WhitePine Hydro, LLC	W-000583	06/15/23	5R			X			Weston Hydro Project; 576,000 GPD non-contact cooling water	
Smithfield	Belgrade Regioinal Conservation Alliance	W-009189	05/31/23	5U			X			Chemical Treatment, East Pond	
Smithfield	Camp Matoaka, Inc.	W-006097	12/03/20	5J					X	Commercial summer camp; 18,000 GPD sanitary waste water discharge	
South Bristol	Mook Sea Farms, Inc	W-009162	06/05/22	5P			X			23,000 GPD process & clean up wastewater from oyster washing and packing facility	
South Portland	Citgo Petroleum Corp.	W-000637	08/18/19	58			Х			Fuel oil terminal/transfer facility; storm water discharge	
South Portland	Clean Harbors Environmental Services, Co.	W-000647	03/03/19	58			X			Fuel oil terminal/transfer facility; storm water discharge	
South Portland	Global Companies, LLC	W-002565	06/14/21	58			X			Fuel oil terminal/transfer facility; storm water discharge	
South Portland	Gulf Oil Limited Partnership	W-000737	12/18/19	58			X			Fuel oil terminal/transfer facility; storm water discharge	
South Portland	Portland Pipeline Corporation	W-002651	12/15/19	58			X			Fuel oil terminal/transfer facility; storm water discharge	
South Portland	South Portland Terminal LLC	W-002653	04/10/19	58			X			Fuel oil terminal/transfer facility; storm water discharge and treated tank bottom discharge water	
South Portland	Sprague Energy Corp.	W-000886	04/19/23	58			Х			Fuel oil terminal/transfer facility; storm water discharge	

Location	Licensee	License #	Exp. Date	Туре	Major	Tox	Surf	Sub	Spray	Comments	<b>Compliance Status</b>
T3 Indian Purchase	Great Lakes Hydro America, LLC	W-008078	12/04/23	5R			X			North Twin Hydro Project; 36,000 GPD non-contact cooling water	
T3 R11	Great Lakes Hydro America, LLC	W-008079	12/04/23	5R			Х			Ripogenus Hydro Project; 691,200 GPD non-contact cooling water	
Taunton & Raynham Twp.	Eagle Creek Kennebec Hydro, LLC	W-008054	06/15/23	5R			X			Brassua Hydro Project; 14,400 GPD non-contact cooling water	
Topsham	Brunswick- Topsham Water District	W-009192	08/05/18	58			X			80,000 GPD filter backwash from infiltration lagoon	
Topsham	Topsham Hydro Partners	W-008058	12/11/23	5R			Х			Pejepscot Hydro Project; 349,920 GPD non-contact cooling water	
Trenton	Acadia Aqua Farms, LLC	W-009126	06/18/20	5P			Х			2 MGD clean up water from mussel processing facility	
Turner	Hillandale Farms Conn, LLC	W-008094	11/16/21	50					X	Commercial egg production facility; 19,500 GPD egg wash water and sanitary waste water discharge	
Veazie	Casco Bay Energy Co., L.C.C.	W-008016	08/02/21	50			X			Combined cycle natural gas-fired generating facility; 1.96 MGD filter backwash water, demineralization water, cooling tower blowdown water, and boiler blowdown water	
Waldoboro	Ledvance, LLC	W-000714	09/07/21	58			X			Light bulb filament manufacturing facility; 10,000 GPD treated groundwater discharge	
Warren	Aqua Maine Inc.	W-008214	04/01/21	58				Х		Drinking water treatment facility; 6,000 GPD filter backwash discharge	

Location	Licensee	License #	Exp. Date	Туре	Major	Tox	Surf	Sub	Spray	Comments	<b>Compliance Status</b>
Waterboro	Waterways, Inc.	W-008129	04/16/20	58				X		Commercial car wash facility; 2,500 GPD wash water discharge	
Waterville	Huhtamaki, Inc	W-009105	12/20/23	5R			X			1.5 MGD non-contact cooling water and unspecified amount of stormwater	
Waterville	Maine Central Railroad	W-006634	05/17/22	50			X			Railroad locomotive and railcar repair facility; 144,000 GPD process waste water & storm water discharges	
Westbrook	City of Westbrook School Dept.	W-008247	12/14/23	58				Х	X	School; 16,000 GPD geothermal "bleed water" discharge	
Westbrook	S.D. Warren	W-002224	07/11/23	5N	Х	Х	X			Paper mill; 10 MGD process water discharge; 2.5 MGD filter backwash water discharge; 12 MGD non-contact cooling water discharge	
Winslow	Hydro Kennebec LLC	W-007579	12/11/23	5R			Х			Hydro Kennebec Project; 250,000 GPD non-contact cooling water	
Winthrop	Hillandale Farms Conn, LLC	W-008103	12/03/20	5P					Х	Commercial egg production facility; 3,000 GPD egg wash and sanitary waste water discharge	
Woolwich	Bath Water District	W-008140	07/19/23	58			X			Drinking water treatment facility; 283,000 GPD filter backwash discharge	
Yarmouth	FPL Energy Wyman LLC	W-000634	06/17/13	5R	X	X	X			Wyman Station generating facility; 530 MGD non-contact cooling water; 5.0 MGD intake backwash water; 8.4 MGD boiler blowdown, ash transport, and ash hopper seal waters, regeneration water, and misc. floor drain and stormwater discharges	

Location	Licensee	License #	Exp. Date	Туре	Major	Tox	Surf	Sub	Spray	Comments	<b>Compliance Status</b>
York	The Goldenrod	W-002862	11/02/20	5R			X			Restaurant & candy factory; 20,000 GPD non-contact cooling water discharge	
York	York Water District	W-009119	10/21/19	5U			X			Algaecide application, Chase's Pond	

	LICENSES	EXP. DATE	TYPE	MAJ	тох	SURF	SUB	SPRAY	
TOTALS	201			10	14	153	17	40	EL = 3 SNC = 7

#### Does not include the following:

Atlantic Salmon Aquaculture facilities licensed under General Permit #MEG130000 – see Appendix C Antifouling Paint Contaminated Vessel Wash Water facilities licensed under General Permit #MEG170000 – see Appendix D Aquatic Pesticide Discharges licensed under General Permit #MEG140000 – see Appendix E Application of Piscicides discharges licensed under General Permit #MEG180000 – see Appendix F Aquatic Herbicide Discharges licensed under General Permit #MEG150000 – see Appendix G Discharges of Pesticides to Surface Waters under General Permit #MEG230000 – see Appendix H Discharges of Waste Snow to Ground Waters under General Permit #MEG220000 – see Appendix I Discharges of Waste Snow to Surface Waters under General Permit #MEG210000 – see Appendix J

### **APPENDIX C**

### Atlantic Salmon Aquaculture Facilities Approved Under General Permit MEG130000 As of December 31, 2018 Sorted by Location

LICENSEE	LOCATION	LICENSE #	MEPDES #	DATE APPROVED	ТҮРЕ	NOTES
Cooke Aquaculture USA, Inc.	Beals	W-009116	MEG130029	6/13/14	6H	Sand Cove site
Cooke Aquaculture USA, Inc.	Beals	W-009117	MEG130030	6/13/14	6Н	Spectacle Island site
Cooke Aquaculture USA, Inc.	Cutler	W-008228	MEG130017	5/30/14	6H	Cutler West site
Cooke Aquaculture USA, Inc.	Cutler	W-009112	MEG130025	5/30/14	6H	Cross Island site
Cooke Aquaculture USA, Inc.	Cutler	W-009114	MEG130027	5/30/14	6H	Cross Island North site
Cooke Aquaculture USA, Inc.	Eastport	W-009040	MEG130018	5/30/14	6H	Deep Cove site
Cooke Aquaculture USA, Inc.	Eastport	W-009115	MEG130028	5/30/14	6H	Broad Cove
Cooke Aquaculture USA, Inc.	Frenchboro	W-009065	MEG130023	5/30/14	6H	Black Island South
Cooke Aquaculture USA, Inc.	Frenchboro	W-009113	MEG130026	5/30/14	6H	Black Island
Cooke Aquaculture USA, Inc.	Jonesport	W-009147	MEG120032	4/11/16	6H	Calf Island
Cooke Aquaculture USA, Inc.	Lubec	W-009042	MEG130020	5/30/14	6H	South Bay site
Cooke Aquaculture USA, Inc.	Machiasport	W-008165	MEG130001	6/13/14	6H	Starboard Island site
Cooke Aquaculture USA, Inc.	Perry	W-009128	MEG120031	3/3/15	6H	Birch Point site
Cooke Aquaculture USA, Inc.	Swans Island	W-009066	MEG130024	5/30/14	6H	Scrag Island

#### NUMBER OF FACILITIES = 14

NOTE: General Permit MEG130000/W009020 expires on April 10, 2019.

#### **APPENDIX D**

#### Antifouling Paint Contaminated Vessel Wash Water Approved Under General Permit MEG170000 As of December 31, 2018 Sorted by Location

LICENSEE	LOCATION	LICENSE #	MEPDES #	DATE APPROVED	TYPE	NOTES
Seal Cove Boatyard Inc.	Brooksville	W-009124	MEG170006	12/15/2014	5Y	
Port Harbor Marine	South Portland	W-009123	MEG170008	12/15/2014	5Y	
Morris Yacht Inc	Tremont	W-009131	MEG170002	4/16/2015	5Y	
Morris Yacht Inc	Mt. Desert	W-009130	MEG170003	4/16/2015	5Y	

#### NUMBER OF FACILITIES = 4

NOTE: General Permit MEG170000/W009046 expires on October 14, 2019.

#### **APPENDIX E**

#### Aquatic Pesticide Application For Control of Mosquitos Approved Under General Permit MEG140000 As of December 31, 2018 Sorted by Location

LICENSEE	LOCATION	LICENSE #	MEPDES #	DATE APPROVED	ТҮРЕ	NOTES
TOWN OF KITTERY	KITTERY	W-009021	MEG140002	04/25/2016	5Y	PERMIT FOR TREATMENT OF 18 FRESHWATER
						AND 1 SALTWATER WETLANDS QUALIFYING AS
						MOSQUITO BREEDING HABITAT
TOWN OF YORK	YORK	W-009014	MEG140003	04/25/2016	5Y	PERMIT FOR TREATMENT OF 12 FRESHWATER
						WETLANDS QUALIFYING AS MOSQUITO
						BREEDING HABITAT

#### NUMBER OF FACILITIES = 2

NOTE: General Permit MEG140000 expires July 17, 2020.

#### **APPENDIX F**

#### Application of Piscicides for the Control of Invasive Fishes Approved Under General Permit MEG180000 As of December 31, 2018 Sorted by Location

LICENSEE	LOCATION	LICENSE #	MEPDES #	DATE APPROVED	ТҮРЕ	NOTES
Maine Dept IF&W Round Pond	Albany Township	W-009134	MEG180007	7/24/16	5Y	PERMIT FOR APPLICATION OF PISCICIDES TO ROUND POND.

#### NUMBER OF FACILITIES = 1

NOTE: General Permit MEG180000 expires August 29, 2019.

### APPENDIX G

### Aquatic Herbicide Discharges Approved Under General Permit MEG150000 As of December 31, 2018 Sorted by Location

LICENSEE	LOCATION	LICENSE #	MEPDES #	DATE APPROVED	TYPE	NOTES
	• •					

Maine DEP – Invasive	Lebanon	W-009166	MEG15006	6/26/18	5Y	Northeast Pond
Aquatic Species						
Program						

NUMBER OF FACILITIES = 1

NOTE: General Permit MEG150000 expires 6/2/22.

#### **APPENDIX H**

#### Discharges of Pesticides to Surface Waters Approved Under General Permit MEG230000 As of December 31, 2018 Sorted by Location

LICENSEE	LOCATION	LICENSE #	MEPDES #	DATE APPROVED	INSPECTOR	ТҮРЕ	NOTES
Maine DACF	Augusta	W-009136	MEG230001	03/02/15		5Y	Statewide
Irving Woodlands, LLC	Fort Kent	W-009150	MEG230002	07/21/16		5Y	Statewide

#### NUMBER OF FACILITIES = 2

NOTE: General Permit MEG230000 expires March 2, 2020.

### **APPENDIX I**

#### Discharges of Waste Snow to Ground Waters Approved Under General Permit MEG220000 As of December 31, 2018 Sorted by Location

LICENSEE	LOCATION	LICENSE #	MEPDES #	DATE APPROVED	TYPE	NOTES
Town of Dixfield	Dixfield	W-009122	MEG220001	11/4/14	5Y	Dixfield Snow Dump
Bath Iron Works Corp	Brunswick	W-009137	MEG220002	12/18/15	5Y	BIW, Brunswick

NUMBER OF FACILITIES = 2

NOTE: General Permit MEG220000 expires February 28, 2019.

## **APPENDIX J**

#### Discharges of Waste Snow to Surface Waters Approved Under General Permit MEG210000 As of December 31, 2018 Sorted by Location

LICENSEE	LOCATION	LICENSE #	MEPDES #	DATE APPROVED	ТҮРЕ	NOTES
City of Bath	Bath	W-009144	MEG210006	2/26/16	5Y	Bath Snow Dump
Town of Bar Harbor	Bar Harbor	W-009154	MEG210008	12/2/16	5Y	Bar Harbor Snow Dump
Town of Boothbay Harbor	Boothbay Harbor	W-009153	MEG210007	11/21/16	5Y	Boothbay Harbor Snow Dump
Town of Camden	Camden	W-009140	MEG210005	1/25/16	5Y	Camden Snow Dump
Town of Damariscotta	Damariscotta	W-009007	MEG210012	10/16/17	5Y	Damariscotta Snow Dump
Town of Lubec	Lubec	W-009158	MEG210008	2/24/17	5Y	Lubec Snow Dump
Town of Rockland	Rockland	W-009155	MEG210009	12/13/16	5Y	Rockland Snow Dump
Town of Rockport	Rockport	W-009156	MEG210010	12/13/16	5Y	Rockport Snow Dump
Town of Sanford	Sanford	W-009125	MEG210003	11/4/14	5Y	Sanford Snow Dump
Town of Wiscasset	Wiscasset	W-009111	MEG210001	4/11/14	5Y	Wiscasset Snow Dump
Town of Vinalhaven	Vinalhaven	W-009132	MEG210004	5/21/15	5Y	Vinalhaven Snow Dump

#### NUMBER OF FACILITIES = 11

NOTE: General Permit MEG210000 expires February 28, 2019.

#### APPENDIX K

# Point Source Dischargers on the Exceptions List (EL)\* Calendar Year 2018

Facility	PARAMETER(S)	STATUS (EL)
BRUNSWICK	Ammonia	2 <sup>nd</sup> Quarter
GRAHAM ROAD LANDFILL	ACTIONS: Facility is subject to a categor requirement for landfills under federal re unable to meet this requirement with the treatment system. They have agreed to d the landfill rather than upgrade the treatm effluent limitations. They have agreed to the landfill with the staff of the DEP's Se There is a pending consent agreement with program which will solidify this closure binding agreement.	egulations. They are current wastewater liscontinue the use of nent system to meet the o a closure schedule for olid Waste program. ith the wastewater
GOULDSBORO	Oil and Grease	4 <sup>th</sup> Quarter
MAINE FAIR TRADE Lobster, LLC	ACTIONS: Facility has experienced Oil & associated with their license limits. Ther standard for lobster processing, so a relat seafood processing was adapted. Maine two LOW's for a failure to sample and not these license violations. Department reis October 10, 2018 and established new statischarge limitations for this specific ind	te is not a national ted standard for other DEP issued this facility otify the Department of ssued the license on andards for the
ORLAND	Phosphorous	4 <sup>th</sup> Quarter
CRAIG BROOK NATIONAL HATCHERY	ACTIONS: Facility has exceeded the quar maximum pounds limit for phosphorus. alternate discharge study from the facility associated with this submittal is being ev provide the basis for an informed decisio moving the outfall to the outlet of the lak biologists are conducting modeling to de the hatchery.	DEP is in receipt of an y. The nutrient data raluated, which will on on the alternative of the. Department

### APPENDIX K

# Point Source Dischargers on the Exceptions List (EL) Calendar Year 2018

FACILITY	PARAMETER(S)	STATUS (EL)
Ргумоитн	Freeboard	1 <sup>st</sup> Quarter
SOIL PREP	stated in license. Due to pa	lagoon freeboard requirement as ast freeboard violations and illegal recently finalized a penalty consent
WINTERPORT	Biological Oxygen Demand Biological Oxygen Demand	
WINTERPORT SEWER	Total Settleable Solids	All Quarters
DISTRICT	Total Settleable Solids %	All Quarters
	to provide primary treatment so Winterport is pursuing uprovide secondary treatment to meet secondary standard current primary plant. They Consent Agreement from the	tously had a 301H waiver from EPA at only. EPA has denied that waiver, pgrading their current plant to t. They were relicensed and required s, which will be impossible with the y are under an Administrative the DEP to upgrade their plant to e actively seeking financing to enable

### **APPENDIX L**

# Point Source Dischargers Significant Non-Compliance (SNC) Calendar Year 2018

FACILITY	PARAMETER(S)	STATUS (SNC)
AUGUSTA	Phosphorus	3 <sup>rd</sup> Quarter
IF&W - GOVERNOR HILL Fish Hatchery	ACTIONS: Violations are due to the at fry stage. The Department is modevelopment of nutrient regulation	onitoring the situation pending the
BELFAST	Biological Oxygen Demand	2 <sup>nd</sup> Quarter
PENOBSCOT MCCRUM, LLC	ACTIONS: Facility has experienced reports with the Department numer has also had some illegal discharge facility both an LOW and an NOV	rous times. In addition, the facility es. The Department has sent the
Casco	Phosphorous	3 <sup>rd</sup> Quarter
IF&W – CASCO FISH HATCHERY	5 0 1	5. Treatment system is not designed Treatment works would be upgraded nined to be necessary. The
Embden	Phosphorous	3 <sup>rd</sup> Quarter
IF&W - ELA FISH REARING Station	ACTIONS: Facility continues to vic limits. Facility treatment system no phosphorus. Treatment works wou phosphorus treatment was determine	ald need to be upgraded if ned to be necessary.
Fort Fairfield	Settleable Solids	2 <sup>nd</sup> Quarter
TOWN OF FORT FAIRFIELD	ACTIONS: Exceptional high flows biological growth from treatment s solids violations. Department is m	ystem media, resulting in settleable

### **APPENDIX L**

# Point Source Dischargers Significant Non-Compliance (SNC) Calendar Year 2018

FACILITY	PARAMETER(S)	STATUS (SNC)
GOULDSBORO	Total Settleable Solids	3 <sup>rd</sup> Quarter
Maine Fair Trade Lobster, LLC	violations associated with standard for lobster proce processing was adapted w DEP issued this facility tw the Department of these l	ued to experience total settleable solids their license limits. There is not a national ssing, so a related standard for other seafood when facility was originally licensed. Maine wo LOW's for a failure to sample and notify icense violations. Department reissued the 18 and established new standards for the this specific industry.
GRAY	Phosphorus	3 <sup>rd</sup> Quarter
IF&W – DRY MILLS FISH Hatchery		ues to have compliance problems with m facility. Facility treatment system is not rus.
NORTH HAVEN	Biological Oxygen Dema	nd 3 <sup>rd</sup> Quarter
TOWN OF NORTH HAVEN	their BOD limit. Facility	enced some apparently isolated violations of 's consultant has been investigating to find rtment sent a CIL to the town and is
Orland	Phosphorous	3 <sup>rd</sup> Quarter
CRAIG BROOK NATIONAL HATCHERY	pounds limit for phospho discharge study from the submittal is being evaluat informed decision on the	ceeded the quarterly and annual maximum rus. DEP is in receipt of an alternate facility. The nutrient data associated with this ted, which will provide the basis for an alternative of moving the outfall to the outlet piologists are conducting modeling to a the hatchery.

### **APPENDIX L**

# Point Source Dischargers Significant Non-Compliance (SNC) Calendar Year 2018

FACILITY	PARAMETER(S)	STATUS (SNC)
WASHBURN	Biological Oxygen Demand%	2 <sup>nd</sup> Quarter
WASHBURN WATER & SEWER District	ACTIONS: Department has sent an violations, illegal discharges from the Flow violations is what leads to call removal. Facility is investigating it collection system. Department is a investigation.	the system, and flow violations. lculation problems with BOD% nflow and infiltration in the

#### **APPENDIX M**

# Projects Funded by the Clean Water State Revolving Loan Fund (CWSRF) Calendar Year 2018:

PROJECT	PROJECT AMOUNT
BATH, CITY OF:	\$2,000,000
SEWER SEPARATION – CSO ABATEMENT	
BERWICK SEWER DISTRICT:	\$450,000
SEPTAGE RECEIVING AND DEWATERING	
CALAIS, CITY OF:	\$1,100,000
SEWER SEPARATION – CSO ABATEMENT	
EAST MILLINOCKET, TOWN OF:	\$5,966,642
WASTEWATER TREATMENT FACILITY UPGRADE	
FAME – OIL TANK REMOVAL PROGRAM:	\$400,000
REMOVAL/REPLACEMENT OF UNDERGROUND COMMERCIAL OIL STORAGE FACILITIES	
KENNEBUNKPORT, TOWN OF:	\$2,000,000
WASTEWATER TREATMENT FACILITY AND PUMPING STATION UPGRADES	
LEWISTON AUBURN POLLUTION CONTROL AUTHORITY:	\$475,000
WASTEWATER TREATMENT FACILITY UPGRADE	
LINCOLN SANITARY DISTRICT:	\$20,000
CLIMATE ADAPTATION PLAN	
LINCOLNVILLE SEWER DISTRICT:	\$2,050,000
WASTEWATER TREATMENT FACILITY UPGRADES	
LIVERMORE FALLS, TOWN OF:	\$50,000
FISCAL SUSTAINABILITY PLAN	
MAINE FOREST SERVICE - DIRECT-LINK PROGRAM:	\$4,137,510
EQUIPMENT FOR SILVICULTURE BEST MANAGEMENT PRACTICES	
MECHANIC FALLS SANITARY DISTRICT:	\$305,000
SEWER REHABILITATION – CSO ABATEMENT	
MILLINOCKET, TOWN OF:	\$3,005,000
SEWER SYSTEM REHABILITATION	
OGUNQUIT SEWER DISTRICT:	\$3,378,579
WASTEWATER TREATMENT FACILITY UPGRADES	
PORTLAND, CITY OF:	\$11,240,000
SEWER SEPARATION – CSO ABATEMENT	
PORTLAND WATER DISTRICT:	\$1,000,000
WESTBROOK PUMPING STATION UPGRADE	
PORTLAND WATER DISTRICT:	\$2,200,000
WESTBROOK SLUDGE DEWATERING UPGRADE	
PRESQUE ISLE UTILITIES DISTRICT:	\$10,000
FISCAL SUSTAINABILITY PLAN	
RUMFORD, TOWN OF:	\$1,379,000
SEWER REPLACEMENT	
VEAZIE SEWER DISTRICT:	\$370,000
SEWER REPLACEMENT	

#### **APPENDIX M**

### POTW Projected Upgrade Needs

PROJECT	PROJECT AMOUNT
VINALHAVEN, TOWN OF:	\$27,500
FISCAL SUSTAINABILITY PLAN AND CLIMATE ADAPTATION PLAN	
WINTER HARBOR UTILITIES DISTRICT:	\$930,577
PUMPING STATION UPGRADES	
TOTAL	\$42,494,808

Approximately \$42.5 million of the loans in 2018 were for new construction projects. It is estimated that over 765<sup>1</sup> jobs were created or sustained from the funding made available.

<sup>&</sup>lt;sup>1</sup> "How Infrastructure Investments Support the U.S. Economy: Employment, Productivity and Growth" <u>Political</u> <u>Economy Research Institute</u>, January 2009, p. 25. Table 3.1 estimates 18 jobs created per \$1 million infrastructure investment

### **APPENDIX N**

#### WASTEWATER FACILITIES PROJECTED UPGRADE NEEDS

#### Wastewater Facilities Projected Upgrade Needs

Maine's Clean Water State Revolving Fund (CWSRF) was established to maintain and improve the state's inventory of Publicly Owned Treatment Works (POTWs) in perpetuity. However, the state's wastewater infrastructure needs are greater than the fund's ability to provide affordable financing. Many communities, especially smaller, less affluent communities and districts, do not have the financial capability to borrow the sums of money needed to stop continued deterioration of sewers, pumping stations and treatment facilities. The table below is from the 2012 Clean Watersheds Needs Survey, the most recent survey, and lists wastewater needs. These documented needs are determined from engineering studies and capital improvement plans for municipalities and districts.

Municipality or District	Total Costs	Wastewater Treatment	Sewer Replacement or Rehabilitation	New Collector or Interceptor Sewers	Combined Sewer Overflow Correction
ANSON-MADISON WWTF	\$3,997,549		\$984,947	\$3,012,602	
AUBURN CS	\$1,145,182				\$1,145,182
BANGOR WPCF	\$28,063,366	\$5,375,766			\$22,687,600
BAR HARBOR STP	\$14,660,111		\$2,213,480		\$12,446,631
BATH WWTP	\$6,965,502				\$6,965,502
BAYVILLE WWTF	\$924,017			\$924,017	
BELFAST STP	\$5,084,254				\$5,084,254
BERWICK WPCF	\$32,872,237	\$2,021,095	\$1,400,000	\$29,451,142	
BETHEL WWTF	\$2,788,523		\$734,345	\$2,054,178	
BIDDEFORD POOL	\$248,109	\$248,109			
BIDDEFORD POOL	\$248,109	\$248,109			
BIDDEFORD WWTP	\$56,728,923				\$56,728,923
BLUE HILL WWTP	\$150,440	\$50,679	\$99,761		
BOOTHBAY HARBOR WWTF	\$3,327,424		\$2,282,101	\$1,045,323	
BOOTHBAY SEWERS	\$2,855,245			\$2,855,245	
BREWER WWTF	\$6,999,043	\$1,936,529	\$2,978,514		\$2,084,000
BRIDGTON STP					
BROWNVILLE WWTF	\$10,078,946	\$8,910,660	\$1,168,286		
BRUNSWICK STP	\$19,372,173	\$15,401,076	\$3,971,097		
BUCKSPORT WWTP	\$6,048,107	\$5,833,439	\$214,668		
CALAIS WWTF	\$10,839,517	\$3,850,000		\$3,389,517	\$3,600,000
CAMDEN WPCF	\$4,001,290	\$103,712	\$484,975	\$3,412,603	
CAPITOL ISLAND VILLAGE CORP	\$934,921			\$934,921	
CARIBOU UTILITY DISTRICT	\$6,975,088	\$339,349	\$6,635,739		
CASTINE WPCF	\$933,267		\$933,267		
CLINTON WWTF	\$1,275,114		\$1,275,114		
CORINNA WPCF	\$498,804		\$498,804		
CUMBERLAND INTERCEPTOR	\$190,602		\$190,602		
DEXTER TREATMENT PLANT	\$2,607,377	\$1,748,470	\$858,907		

Municipality or District	Total Costs	Wastewater Treatment	Sewer Replacement or Rehabilitation	New Collector or Interceptor Sewers	Combined Sewer Overflow Correction
DIXFIELD CS	\$544,222		\$544,222		
DOVER-FOXCROFT WPCF	\$1,644,863	\$209,729	\$1,416,745		\$18,389
EASTPORT WWTF	\$4,925,000	\$4,925,000			
ELIOT CS	\$9,746,965		\$4,245,125	\$5,501,840	
ELLSWORTH WWTP	\$3,298,806		\$3,298,806		
FAIRFIELD CS	\$2,870,982		\$2,410,789		\$460,193
FALMOUTH WWTF	\$6,549,703	\$851,562	\$5,698,141		
FARMINGTON WPCF	\$1,807,106	\$1,772,472	\$34,634		
FORT KENT WWTF	\$1,179,572		\$1,179,572		
FREEPORT WWTF	\$3,056,746		\$3,056,746		
GARDINER WPCF	\$4,023,653	\$2,453,670	\$459,811		\$1,110,172
GORHAM VILLAGE CS	\$205,650		\$205,650		
GREAT SALT BAY WPCF	\$459,244	\$395,049	\$64,195		
GREATER AUGUSTA UTILITY		<i><b><i><b>(</b></i>) (</b>) <b>(</b>) <b>(</b>) <b>(</b>) <b>(</b>) <b>(</b>) <b>(</b>) <b>(</b></i>	<b>*</b> 1< <b>•••</b>		<b>*</b> 0.00 <b>2.502</b>
DISTRICT	\$29,651,695	\$4,534,117	\$16,034,055		\$9,083,523
GREENVILLE WWTF	\$1,496,412	\$997,608	\$498,804		
HAMPDEN CS	\$3,400,500	<b>* - / / / / / / /</b>	\$3,400,500		
HARTLAND WWTP	\$561,469	\$561,469			
HOULTON WPCF	\$1,573,806		\$604,981	\$968,825	
HULLS COVE STP	\$651,853				\$651,853
INDIAN ISLAND WWTF	\$1,787,596	\$987,622	\$799,974		
JONESPORT STP	\$10,868,213	\$2,069,324		\$8,798,889	
KENNEBEC WWTP	\$7,585,411	\$6,801,685	\$645,481		\$138,245
KENNEBUNK STP	\$9,897,041		\$2,568,094	\$7,328,947	
KENNEBUNKPORT WWTF	\$1,303,132		\$1,303,132		
KITTERY WPCF	\$10,701,476	\$5,754,845		\$4,946,631	
LEWISTON SEWER SYSTEM	\$11,953,101		\$5,000,000		\$6,953,101
LEWISTON-AUBURN WATER POLLUTION CONTROL AUTHORITY	\$11,595,000	\$4,095,000			\$7,500,000
LINCOLN WWTF	\$1,886,523	\$4,075,000	\$1,886,523		\$7,500,000
LINCOLNVILLE SD	\$7,369,390	\$2,700,881	\$1,000,525	\$4,668,509	
LISBON WPCF	\$7,117,771	\$2,700,001	\$7,117,771	ψ <del>1</del> ,000,507	
LITTLE FALLS VILLAGE	\$30,095		\$30,095		
LIVERMORE FALLS WWTF	\$3,429,294	\$3,429,294	\$30,093		
MACHIAS WWTF	\$3,429,294	\$3,429,294	\$1,000,000		
MADAWASKA WWTF	\$2,925,000	\$1,925,000	\$923,955		\$3,417,159
MADAWASKA WWIT	\$1,098,731	ψ1,075,157	\$1,098,731		Ψυ,τι/,1υσ
MARS HILL WWTP	\$1,570,957		\$1,570,957		
MARTAWAMKEAG WWTF	\$395,816	\$395,816	φ1,570,757		
MECHANIC FALLS WWTP	\$4,576,478	\$1,820,635			\$2,755,843
MECHANIC FALLS WWIF	\$681,413	\$1,620,035	\$681,413		\$2,755,045
MILFORD CS	\$081,413		φ001,415		\$2,781,250
MILLOKD CS	\$2,781,250				\$2,701,230

Municipality or District	Total Costs	Wastewater Treatment	Sewer Replacement or Rehabilitation	New Collector or Interceptor Sewers	Combined Sewer Overflow Correction
MILLINOCKET WWTF	\$14,403,946	\$4,880,284	\$9,523,662	•	
N CAPE ELIZABETH CS	\$769,797		\$769,797		
NEWPORT WWTF	\$897,848	\$798,087	\$99,761		
NORTH ANSON CS	\$302,989		\$302,989		
NORTH JAY WWTF	\$850,998		\$850,998		
NORTHEAST HARBOR STP	\$5,912,245	\$4,616,948	\$1,295,297		
NORWAY STP	\$626,917	\$120,300	\$506,617		
OAKLAND CS	\$556,373		\$556,373		
OGUNQUIT WWTF	\$10,444,850	\$8,883,873	\$1,560,977		
OLD ORCHARD BEACH WPCF	\$29,445,569	\$22,969,106	\$6,476,463		
OLD TOWN WWTF	\$13,914,076	\$638,518	\$8,939,257		\$4,336,301
ORONO WWTP	\$20,081,968		\$18,116,049	\$989,540	\$976,379
OXFORD WPCF	\$22,820,646	\$6,225,554		\$16,595,092	
PEAKS ISLAND STP	\$3,491,033	\$300,951	\$80,254	\$3,109,828	
PITTSFIELD WWTF	\$7,427,193		\$7,427,193		
PLEASANT PT WWTF	\$6,279,216		\$6,279,216		
PORTLAND EAST END WWTF	\$14,747,225	\$12,427,275	\$2,319,950		
PORTLAND PUBLIC SEWERS	\$171,296,145				\$171,296,145
PRESQUE ISLE WWTF	\$9,407,788	\$2,476,694	\$4,238,709	\$2,692,385	
PROUTS NECK WPCF	\$2,558,089			\$2,558,089	
QUODDY VILLAGE WWTF	\$855,000	\$855,000			
RANDOLPH CS	\$173,075				\$173,075
RANGELEY WWTF	\$644,005		\$644,005		
RICHMOND WWTF	\$7,228,731	\$6,848,857	\$379,874		
ROCKLAND WWTF	\$15,729,383	\$2,825,129			\$12,904,254
RUMFORD-MEXICO S F	\$4,154,722	\$4,154,722			
S. CAPE ELIZABETH WWTF	\$5,405,585	\$1,269,011	\$1,767,085		\$2,369,489
SACO WATER RESOURCE RECOVERY					
DIVISION	\$4,293,848	\$734,002	\$2,759,846		\$800,000
SANFORD WWTF	\$7,473,533	\$2,007,710	\$4,981,135		\$484,688
SEAL HARBOR STP	\$1,177,543		\$1,177,543		
SKOWHEGAN WWTF	\$29,674,119	\$7,224,485	\$4,256,127	\$7,948,507	\$10,245,000
SO BERWICK SEWAGE PLANT	\$186,022		\$186,022		
SOMESVILLE STP	\$3,210,637			\$3,210,637	
SOUTH PORTLAND STP	\$23,929,388	\$8,860,855	\$316,922		\$14,751,611
STOCTON SPRINGS	\$21,055,310	\$6,584,071		\$14,471,239	
STONINGTON WPCF	\$1,759,720		\$252,988	\$1,506,732	
TOPSHAM CS	\$3,311,260		\$1,153,843	\$2,157,417	
VEAZIE STP	\$1,395,326	\$150,000	\$289,000	\$956,326	
WARREN WWTF	\$296,287		\$296,287		
WASHBURN STP	\$13,666,157	\$3,666,157		\$10,000,000	

Municipality or District	Total Costs	Wastewater Treatment	Sewer Replacement or Rehabilitation	New Collector or Interceptor Sewers	Combined Sewer Overflow Correction
WATERVILLE SEWERAGE SYSTEM	\$192,053		\$192,053		
WELLS WWTF	\$1,357,731	\$1,357,731			
WESTBROOK CS	\$12,323,922	22 \$1		\$12,323,922	
WESTBROOK WWTF	\$4,975,458	\$2,871,809	\$752,378		\$1,351,271
WINDHAM CS	\$38,110,858			\$38,110,858	
WINSLOW CS	\$737,643				\$737,643
WINTER HARBOR WWTF	\$1,404,740	\$592,343	\$812,397		
WINTERPORT WWTF	\$10,500,000	\$10,000,000			\$500,000
WINTHROP CS	\$2,024,535		\$2,024,535		
Winthrop WWTF	\$11,342,243	\$8,584,568		\$2,757,675	
WISCASSET SEWAGE TREATMENT	\$1,592,702	\$755,331	\$837,371		
WOODLAND WWTF	\$7,097,176	\$2,898,376	\$4,198,800		
YARMOUTH WWTP	\$1,228,593	\$1,228,593			
YORK WPCF	\$11,980,733	\$1,314,467	\$3,266,006	\$7,400,260	
	\$1,000,754,377	\$233,543,717	\$194,591,288	\$193,757,774	\$378,861,598

CS =	COLLECTION SYSTEM
PC =	POLLUTION CONTROL
SD =	SEWER DISTRICT
STP =	SEWAGE TREATMENT PLANT
WPCF =	WATER POLLUTION CONTROL FACILITY
WWTF =	WASTEWATER TREATMENT FACILITY
WWTP =	WASTEWATER TREATMENT PLANT

# **APPENDIX O**

### **DEP** Certificates of Achievement

Every year the Department presents a DEP Certificate of Achievement to professionals in the wastewater field that have done an outstanding job and made significant contributions to protecting and improving the waters of the state. The awards are presented at the Maine Water Environment Association's annual fall conference. Recipients for the last 5 years are shown below.

#### 2018

Kevin Noyes, Town of Patten - Wastewater Treatment Facility Limestone Water and Sewer District

#### 2017

Scott Firmin and the Portland Water District Wastewater Operations Section

#### 2016

Alan Hitchcock, Caribou Utilities District

#### 2015

City of Biddeford

#### 2014

Phyllis Arnold Rand - Greater Augusta Utility District Brewer Water Pollution Control Facility

# **APPENDIX P**

# Acronyms Used in This Report

ACRONYM	TERM	DEFINITION		
BOD	Biochemical Oxygen	BOD is a measurement of the amount of oxygen utilized by the		
	Demand	decomposition of organic material, over a specified time period (usually 5		
		days) in a wastewater sample. It is used as a measurement of the readily		
		decomposable organic content of a wastewater.		
CSO	Combined Sewer	CSOs occur during storm events when a mixture of wastewater and		
	Overflow	stormwater runoff overflows a combined sewer collection system (a		
		system that collects sanitary wastewater and stormwater in a single pipe)		
		before receiving treatment at a POTW. Communities that have CSOs		
		are required to license them with the DEP, evaluate their CSO problems,		
		and determine cost effective solutions to abate them.		
CWA	Clean Water Act	A Federal Law established in 1972 to protect and improve the waters of		
		the United States.		
CWSRF	Clean Water State	The CWSRF provides low interest loans to municipalities and quasi-		
	Revolving Loan Fund	municipal corporations such as sanitary districts for construction of		
		wastewater facilities. The CWSRF is capitalized by federal grants from		
		EPA that require state matching funds equal to 20% of the federal grant.		
DMR	Discharge Monitoring	A monthly report submitted to the DEP by licensed dischargers that		
	Report	summarizes required monitoring data.		
EL	Exceptions List	EL is a compliance status criteria developed by the EPA and utilized by		
		the DEP to track compliance. A facility is placed on the EL if a facility		
		already in SNC (see below) qualifies for SNC again in the next quarter.		
MEPDES	Maine Pollutant	The MEPDES program controls water pollution by regulating point		
	Discharge Elimination	sources that discharge pollutants into waters of the state. This is a		
	System Program	delegated program under the Clean Water Act. Nationally, this program		
<b>N</b> T -		is referred to as NPDES (see below).		
NON	Non-Publicly Owned	Non-POTWs comprise a variety of municipal, commercial, or industrial		
POTW	Treatment Works	dischargers.		
NPDES	National Pollutant	The NPDES program controls water pollution by regulating point		
	Discharge Elimination	sources that discharge pollutants into waters of the United States.		
	System Program			
OBD	Overboard Discharge	OBDs are treated discharges to surface waters of domestic pollutants		
		that are not conveyed and treated in municipal or quasi-municipal		
		treatment facilities. They are typically from residential or small		
		commercial facilities.		
POTW	Publicly Owned	A POTW is a municipal or quasi-municipal wastewater treatment facility		
	Treatment Works	that treats residential, commercial and industrial wastewater.		
SNC	Significant Non	SNC is a compliance status criteria developed by the EPA and utilized by		
	Compliance	the DEP to track compliance. A facility in SNC will have had two large		
		violations, or four of any size violations, for a given parameter in a six-		
		month period.		
TSS	Total Suspended	TSS is a measure of the filterable solids present in a wastewater sample.		
	Solids			