MAINE STATE LEGISLATURE

The following document is provided by the


LAW AND LEGISLATIVE DIGITAL LIBRARY

at the Maine State Law and Legislative Reference Library

http://legislature.maine.gov/lawlib



Reproduced from scanned originals with text recognition applied (searchable text may contain some errors and/or omissions)



Maine Occupational Staffing

Home Furniture, Furnishings, and Equipment Stores SIC 57

Second Quarter 1994



Introduction

We wish to express our thanks to all the employers who supplied the necessary occupational employment and wage data by responding to the Occupational Employment Statistics (OES) program survey. This OES program is a federal/state cooperative effort between the Maine Department of Labor's Division of Labor Market Information Services, and the U.S. Department of Labor's Bureau of Labor Statistics, to determine, by industry and occupation, employment and wage levels in the state as well as the nation. This type of information has many uses, both public and private. Employers use this data to compare their staffing to their industry. Vocational advisors in high schools, trade and vocational schools, universities, and government employment offices use this data to help place current job seekers and to advise those of the future. This data helps determine what skills would be needed to attract a new firm or industry into an area. The information also gives insight into what jobs might be lost should an industry experience massive reductions in employment. Also, this data forms the basis of the state's occupational employment projections program. The output of this program helps job training specialists and planners from economic development agencies to plan for the future.

Each year approximately one-third of the State's industries are surveyed. Thus the entire economy will be covered every three years. Using this cycle, employers are asked to provide occupational data only once every three years. This ensures that no part of the data base is over three years old, and that significant changes in the staffing patterns of industries can be identified early, as the trend develops.

Only data which meet the following criteria are published in the accompanying tables: an occupational employment estimate must be ten or greater and have a relative error less than 51 percent or 36 percent depending if the industry's response rate was 70 percent or greater, or between 60 and 70 percent, respectively. Data was screened to ensure that the identity of sample firms may not be derived from the published data. Data for occupations that do not meet publication or confidentially criteria are combined with the appropriate "all other" category.

The industry classification used in the OES program and in this publication are defined in the 1987 edition of the Standard Industrial Classification (SIC) Manual, prepared by the Executive Office of the President, Office of Management and Budget, Statistical Policy Division.

The wage data collected through the OES program is collected by wage **ranges** rather than by actual wages. However, the U.S. Bureau of Labor Statistics determined that the mean, median, 25th percentile and 75th percentile could be accurately calculated from this data. For this publication, only the mean, or average, and median wage have been included. It should be noted that to produce this average hourly wage, it was assumed that full-time employees worked a 40-hour week. Also, it was requested during wage collection, that hourly, rather than annual, wages be reported for all part-time workers.

For further information regarding this report, or the OES program methodology, please call Wendy Nelson, Occupational Employment Statistics Program Manger, at (207)287-2271.

Home Furniture, Furnishing, and Equipment Stores SIC 57

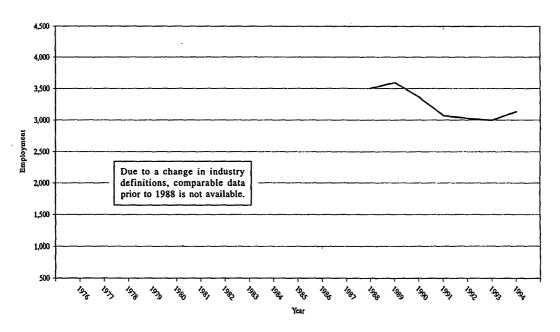
This major industry group includes retail stores selling goods used for furnishing the home, such as furniture, floor coverings, draperies, glass and chinaware, domestic stoves, refrigerators, other household electrical and gas appliances, radios, television, and consumer electronics.

The annual average wage and salary employment in this industry was hit hard by Maine's economic recession as it dropped by 17 percent between 1989 and 1993, from 3,600 to 3,000 workers. In 1994, employment had shown a slight gain, ending this period with 3,140 workers.

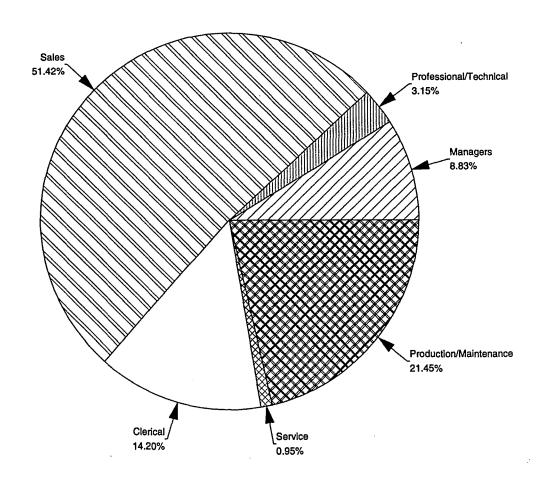
In 1994, a majority of the employment in this industry, 60 percent, was concentrated in home furniture and furnishings stores, which sell items such as furniture, floor coverings, drapery, china, glassware, and bedding. Another 27 percent was concentrated in radio, television, and computer stores.

In 1994, total wages paid to employees in the home furniture, furnishing, and equipment stores industry equaled \$53.2 million. The average annual wage per worker was \$16,986. This average wage was 7.5 percent higher than the \$15,795 annual average wage for this industry's workers in 1991.

Employment in Home Furniture, Furnishings, and Equipment Stores



Employment Distribution by Major Occupational Categories in the Home Furniture, Furnishings, and Equipment Stores Industry June 1994



MAINE

SIC 57 FURNITURE AND HOME FURNISHINGS STORES

BENCHMARK EMPLOYMENT: 3,150

TOTAL NUMBER OF RESPONDENTS: 101

REFERENCE DATE : June 12, 1994

TOP	10	OCCUPATIONS	RV	ESTIMATED	EMPLOYMENT

TOP 10 OCCUPATIONS BY ESTIMATED EMPLOYMENT						
OCCUPATION	EMPLOYMENT	TOTAL EMPLOYMENT	ERROR (IN %)	ESTABLISHMENTS REPORTING OCCUPATION (%)	HOURLY WAGE	MEDIAN HOURLY WAGE
SALESPERSONS, RETAIL	1,130 240	35.65 7.57	5.90 10.56	82.18 53.47	\$ 7.80 19.60	\$ 6.90 15.60
FIRST LINE SUPERVISORS, SALES & RELATED410023	240	7.57	11.72	39.60	11.80	10.90
TRUCK DRIVERS-LIGHT, INCLUDING DELIVERY/ROUTE WORKERS971053	220	6.94	15.98	31.68	6.80	6.70
GENERAL OFFICE CLERKS	120	3.79	21.64	24.75	7.50	7.40
ELECTRONIC HOME ENTERTAINMENT EQUIPMENT REPAIRERS857083	110	3.47	24.91	13.86	9.20	9.30
SALESPERSONS, SCIENTIFIC PRODUCTS & SERVICES	100	3.15	6.93	6.93	11.70	9.30
BOOKKEEPING, ACCOUNTING & AUDITING CLERKS	90	2.84	14.98	27.72	8.70	8.30
STOCK CLERKS, SALES FLOOR	80	2.52	19.74	12.87 14.85	6.90 6.90	7.00 6.10
STOCK CLERKS, STOCKROOM, WAREHOUSE OR STORAGE YARD580233	70		19.69			6.10
TOP 10 OCCUPATIONS BY FIRMS REPORTING						
TOF TO OCCUPATIONS BY FIRMS REPORTING		puponim on	DEL PRIMI	TOWN DI TOUMENIMO	MEINN	MEDIAN
OCCUPATION	EMPLOYMENT		ERROR	ESTABLISHMENTS REPORTING	HOURLY	HOURLY
OCCUPATION	EMPLOYMENT	EMPLOYMENT		OCCUPATION (%)		WAGE
		EMPLOIMENT	. (114 9)	OCCUPATION (8)	WAGE	MAGE
SALESPERSONS, RETAIL	1,130	35.65	5.90		\$ 7.80	\$ 6.90
GENERAL MANAGERS & TOP EXECUTIVES190053	240	7.57	10.56	53.47	19.60	15.60
FIRST LINE SUPERVISORS, SALES & RELATED	240	7.57	11.72	39.60	11.80	10.90
TRUCK DRIVERS-LIGHT, INCLUDING DELIVERY/ROUTE WORKERS971053	220		15.98	31.68	6.80	6.70
BOOKKEEPING, ACCOUNTING & AUDITING CLERKS553383	90		14.98	27.72	8.70	8.30
GENERAL OFFICE CLERKS553473	120		21.64	24.75	7.50	7.40
FIRST LINE SUPERVISORS, CLERICAL & ADMINISTRATIVE	60		14.66	16.83	11.90	12.30
STOCK CLERKS, STOCKROOM, WAREHOUSE OR STORAGE YARD			19.69	14.85	6.90	6.10
ELECTRONIC HOME ENTERTAINMENT EQUIPMENT REPAIRERS	110		24.91	13.86 12.87	9.20 6.90	9.30 7.00
510CR CDERRS, SALES FLOOR	80	2.52	19.74	12.87	0.90	7.00
TOP 10 OCCUPATIONS BY MEDIAN WAGE VALUE						
TOP TO OCCUPATIONS BY MEDIAN WAGE VALUE		PERCENT OF	RELATIVE	ESTABLISHMENTS	MEAN	MEDIAN
OCCUPATION	EMPLOYMENT		ERROR	REPORTING	HOURLY	HOURLY
***************************************		EMPLOYMENT	(IN %)	OCCUPATION (%)	WAGE	WAGE
CENEDAL MANACEDE C MOD PURCHMINE	240		10.56	53.47	\$19.60	\$15.60
GENERAL MANAGERS & TOP EXECUTIVES	240	0.63	29.77	4.95	14.10	13.20
DATA PROCESSING EQUIPMENT REPAIRERS	20	0.63	16.33		13.10	12.90
INTERIOR DESIGNERS	40	1.26	8.55	4.95	12.40	12.60
FIRST LINE SUPERVISORS, CLERICAL & ADMINISTRATIVE	. 60	1.89	14.66	16.83	11.90	12.30
ELECTRIC HOME APPLIANCE & POWER TOOL REPAIRERS	30	0.95	19.08	6.93	11.60	11.50
FIRST LINE SUPERVISORS, MECHANICS/INSTALLERS/REPAIRERS	20	0.63	27.13	8.91	11.50	11.00
FIRST LINE SUPERVISORS, SALES & RELATED	240		11.72	39.60	11.80	10.90
CARPET INSTALLERS. 876023	40	1.26	25.79	6.93	11.10	10.60
MERCULANDED DECREASED ATTROCK MATTER DEC	10		16 67	2 06	10 20	10 00

10

0.32

16.67

3.96

10.20

10.00

MAINE

SIC 57 FURNITURE AND HOME FURNISHINGS STORES

BENCHMARK EMPLOYMENT: 3,150

TOTAL NUMBER OF RESPONDENTS: 101

REFERENCE DATE: June 12, 1994

OCCUPATION	EMPLOYMENT	TOTAL EMPLOYMENT	ERROR (IN %)	ESTABLISHMENTS REPORTING OCCUPATION (%)	HOURLY	MEDIAN HOURLY WAGE
TOTAL000000		100.00	N.A.	N.A.	\$ 9.50	\$ 8.20
MANAGERIAL & ADMINISTRATIVE	3 40	8.83 1.26 7.57	N.A. 25.63 10.56	N.A. 11.88 53.47	18.20 10.70 19.60	14.60 9.50 15.60
PROFESSIONAL/PARAPROFESSIONAL & TECHNICAL OCCUPATIONS	3 20 3 10 3 10 3 10 3 40 3 10	3.15 0.63 0.32 0.32 0.32 1.26 0.32 0.32	N.A. 26.67 N.A. N.A. 8.55 16.67	N.A. 4.95 N.A. N.A. 4.95 3.96 N.A.	11.10 9.10 9.50 12.90 12.90 12.40 10.20	10.80 9.20 9.60 12.00 12.00 12.60 10.00 8.80
SALES & RELATED OCCUPATIONS .400003 FIRST LINE SUPERVISORS, SALES & RELATED .410023 SALESPERSONS, SCIENTIFIC PRODUCTS & SERVICES .490053 SALESPERSONS, EXCEPT SCIENTIFIC & RETAIL .490083 SALESPERSONS, RETAIL .490113 STOCK CLERKS, SALES FLOOR .490213 CASHIERS .490233 ALL OTHER SALES & RELATED .499993	3 240 3 100 3 20 3 1,130 8 80 3 30	7.57 3.15 0.63 35.65 2.52 0.95	N.A. 11.72 6.93 29.77 5.90 19.74 20.73 N.A.	N.A. 39.60 6.93 4.95 82.18 12.87 4.95 N.A.	8.60 11.80 11.70 14.10 7.80 6.90 6.20 6.00	7.70 10.90 9.30 13.20 6.90 7.00 6.00 5.80
CLERICAL & ADMINISTRATIVE SUPPORT. 500003 FIRST LINE SUPERVISORS, CLERICAL & ADMINISTRATIVE. 510023 OTHER BANKING, SECURITY, FINANCE & CREDIT WORKERS. 531993 RECEPTIONISTS & INFORMATION CLERKS. 553053 BOOKKEEPING, ACCOUNTING & AUDITING CLERKS. 553383 GENERAL OFFICE CLERKS. 553473 MATERIAL RECORDING/SCHEDULING/ DISPATCHING/DISTRIBUTING. 580003 STOCK CLERKS, STOCKROOM, WAREHOUSE OR STORAGE YARD. 580233 OTHER MATERIAL RECORDING, SCHEDULING & DISTRIBUTING. 580993 ALL OTHER CLERICAL & ADMINISTRATIVE SUPPORT. 599993	3 60 3 20 3 90 3 120 3 120 3 70 3 50	1.89 0.63 0.63 2.84 3.79 3.79 2.21 1.58	N.A. 14.66 N.A. 22.78 14.98 21.64 N.A. 19.69 N.A.	N.A. 16.83 N.A. 7.92 27.72 24.75 N.A. 14.85 N.A. N.A.	8.20 11.90 6.90 7.40 8.70 7.50 7.30 6.90 7.90 7.30	7.80 12.30 7.10 7.40 8.30 7.40 6.80 6.10 7.60 7.30
SERVICE OCCUPATIONS	3 . 30	0.95	N.A.	N.A.	6.80	6.50

N.A. - not available or not calculated

Benchmark employment may not equal total employment due to rounding.

Data for confidential occupations has been combined with the appropriate "All Other" categories.

MAINE

SIC 57 FURNITURE AND HOME FURNISHINGS STORES

BENCHMARK EMPLOYMENT: 3,150 TOTAL NUMBER OF RESPONDENTS: 101

REFERENCE DATE: June 12, 1994

PERCENT OF RELATIVE ESTABLISHMENTS MEAN MEDIAN OCCUPATION EMPLOYMENT TOTAL ERROR REPORTING HOURLY HOURLY EMPLOYMENT (IN %) OCCUPATION (%) WAGE WAGE _____ 7.92 0.95 27.56 \$ 6.80 \$ 6.50 PRODUCT/CONSTRUCT/OPERATE MAINTENANCE/MATERIAL HANDLING......800003 680 21.45 N.A. N.A. 8.60 8.20 FIRST LINE SUPERVISORS-PRODUCT/ CONSTRUCT/MAINTENANCE/RELATED....810003 20 0.63 11.50 N.A. N.A. 11.00 FIRST LINE SUPERVISORS, MECHANICS/INSTALLERS/REPAIRERS......810023 20 0.63 27.13 8.91 11.50 11.00 MECHANICS, INSTALLERS & REPAIRERS.....850003 250 7.89 N.A. N.A. 9.60 9.60 DATA PROCESSING EQUIPMENT REPAIRERS......857053 20 0.63 16.33 2.97 13.10 12.90 ELECTRONIC HOME ENTERTAINMENT EQUIPMENT REPAIRERS......857083 110 3.47 24.91 13.86 9.20 9.30 ELECTRIC HOME APPLIANCE & POWER TOOL REPAIRERS......857113 30 0.95 19.08 6.93 11.60 11.50 OTHER ELECTRICAL/ELECTRONIC EQUIPMENT MECHANIC/INSTALL......857993 20 0.63 N.A. N.A. 9.10 8.60 OTHER MECHANICS, INSTALLERS & REPAIRERS.....859993 2.21 N.A. 8.90 9.30 N.A. CONSTRUCTION TRADE WORKERS, EXCEPT MATERIAL MOVING......870003 40 1.26 N.A. N.A. 11.10 10.60 CARPET INSTALLERS......876023 40 1.26 25.79 6.93 11.10 10.60 PRECISION WOODWORKERS.....893003 10 0.32 9.60 N.A. N.A. 8.60 FURNITURE FINISHERS......893143 10 0.32 16.67 3.96 9.60 8.60 OTHER TEXTILE & RELATED SETTERS & OPERATORS......927993 20 0.63 N.A. N.A. 7.30 5.20 OTHER HAND WORKERS, NEC......939003 0.63 N.A. N.A. 9.40 9.60 OTHER HAND WORKERS, NEC......939993 20 0.63 N.A. 9.40 9.60 N.A. MOTOR VEHICLE OPERATORS.......971003 7.26 230 N.A. N.A. 6.90 6.80 TRUCK DRIVERS-LIGHT, INCLUDE DELIVERY/ROUTE WORKERS......971053 220 6.94 15.98 31.68 6.80 6.70 OTHER MOTOR VEHICLE OPERATORS......971993 10 0.32 N.A. N.A. 9.60 9.80 HELPERS, LABORERS & MATERIAL MOVERS, HAND......980003 50 1.58 N.A. 7.00 N.A. 6.10 FREIGHT, STOCK & MATERIAL MOVERS, HAND......987003 1.58 N.A. N.A. 7.00 6.10 OTHER PRODUCT/CONSTRUCT/ MAINTENANCE/MATERIAL HANDLING......999993 1.26 N.A. N.A. 9.20 9.90

N.A. - not available or not calculated

Benchmark employment may not equal total employment due to rounding.

Data for confidential occupations has been combined with the appropriate "All Other" categories.

ORDER FORM

isted are the 1994 OES Survey Reports published for selected industries in Maine. If you would like to receive any of these, please complete and return this form to:	☐ Local and Suburban Transit and Interurban Highway Passenger Transportation (SIC 41) ☐ Motor Freight Transportation and Warehousing (SIC 42) ☐ Water Transportation (SIC 44)		
Maine Department of Labor	☐ Communications (SIC 48) ☐ Electric, Gas, and Sanitary Services (SIC 49)		
Labor Market Information Services 20 Union Street Augusta, ME 04330-6826	 ☐ Wholesale Trade of Durable Goods (SIC 50) ☐ Wholesale Trade of Nondurable Goods (SIC 51) ☐ Building Materials, Hardware, Garden Supply, and Mobile Home Dealers (SIC 52) 		
	General Merchandise Stores (SIC 53)		
Name:	☐ Food Stores (SIC 54)		
Company:	☐ Automobile Dealers and Gasoline Service Stations (SIC 55) ☐ Home Furniture, Furnishings, and Equipment Stores (SIC 57)		
Address:	☐ Eating and Drinking Places (SIC 58) ☐ Miscellaneous Retail (SIC 59)		
City, State, Zip	☐ Educational Services (SIC 82)		
Tel. #	☐ Federal, State, and Local Government		

	·	
,		
	÷	

LABOR MARKET INFORMATION SERVICES

Administrative Office

Raynold A. Fongemie Division Director

Michael A. Adams
Deputy Division Director
Programs and Operations Research

Dana A. Evans State Labor Economist Economic and Demographic Research

Robert J. Kelley Operations Manager

Brenda Evans Publication Unit Manager

Address:

20 Union Street

Augusta, ME 04330-6826

Tel. (207)287-2271 Fax (207)287-2947 TDD 1-800-794-1110

For Area Labor Market Information, Contact:

Analyst	District	Address	Tel./Fax
Alan J. Cox	Central	2 Anthony Ave. Augusta, ME 04330	624-5190 624-5107(Fax)
Ken Bridges	Coastal	20 Union St. Augusta, ME 04330	287-2271 287-2947(Fax)
Gerard F. Dennison	Western	522 Lisbon St. Lewiston, ME 04243-0441	783-5314 783-5301(Fax)
Craig Holland	North/East	45 Oak St. Bangor, ME 04401-1804	941-3076 561-4665(Fax)
Eva Smith	Southern	105 Elm St. Portland, ME 04104-3574	822-0216 822-0221(Fax)



"For Quality Workers

Contact Your Local

Job Service Office"

